OFFICE OF THE ARKANSAS LOTTERY



Post Office Box 3238 Little Rock, Arkansas 72203-3238 Phone: (501) 683-2000 Fax: (501) 683-1878

http://myarkansaslottery.com

November 8, 2024

The Honorable Sarah Huckabee Sanders Governor of Arkansas State Capitol Little Rock, AR 72201

RE: Monthly Disclosure Report

Dear Governor Sanders:

On behalf of the Arkansas Department of Finance and Administration and the Office of the Arkansas Lottery, pursuant to A.C.A. § 23-115-206 and 23-115-302, please accept the attached disclosure reports for the month of October 2024. The report contains the following:

- 1. Net Position
- 2. Revenues and Expenses
- 3. Lottery Scholarship Trust Account
- 4. Unclaimed Prizes Report
- 5. Retailer Losses
- 6. Debt Set-Off/Taxes Withheld
- 7. Lottery Sales by County
- 8. Total Number of Retailers
- 9. Arkansas Department of Higher Education (ADHE)
- 10. Instant Ticket Games Releases
- 11. Contracts
- 12. Internal Auditor Reports
- 13. Minority Report

Please contact me if you have any questions or need additional information.

Respectfully submitted,

Sharon Strong

Executive Director

cc: Jim Hudson, Secretary of the Department of Finance and Administration

OFFICE OF THE ARKANSAS LOTTERY



Post Office Box 3238 Little Rock, Arkansas 72203-3238 Phone: (501) 683-2000 Fax: (501) 683-1878

http://myarkansaslottery.com

November 8, 2024

The Honorable Ronald Caldwell, Co-Chair The Honorable Mindy McAlindon, Co-Chair Lottery Oversight Subcommittee One Capitol Mall, Room R-501 Little Rock, AR 72201

RE: Monthly Disclosure Report

Dear Senator Caldwell and Representative McAlindon:

On behalf of the Arkansas Department of Finance and Administration and the Office of the Arkansas Lottery, pursuant to A.C.A. § 23-115-206 and 23-115-302, please accept the attached disclosure reports for the month of October 2024. The report contains the following:

- 1. Net Position
- 2. Revenues and Expenses
- 3. Lottery Scholarship Trust Account
- 4. Unclaimed Prizes Report
- 5. Retailer Losses
- 6. Debt Set-Off/Taxes Withheld
- 7. Lottery Sales by County
- 8. Total Number of Retailers
- 9. Arkansas Department of Higher Education (ADHE)
- 10. Instant Ticket Games Releases
- 11. Contracts
- 12. Internal Auditor Reports
- 13. Minority Report

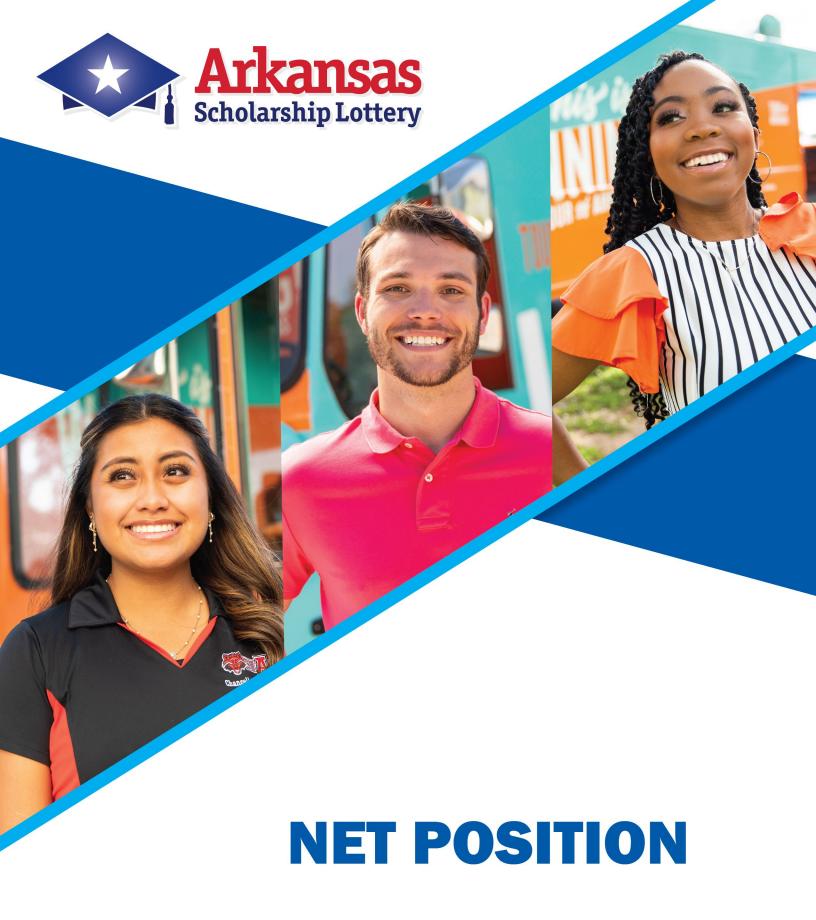
Please contact me if you have any questions or need additional information.

Respectfully submitted,

Sharon Strong

Executive Director

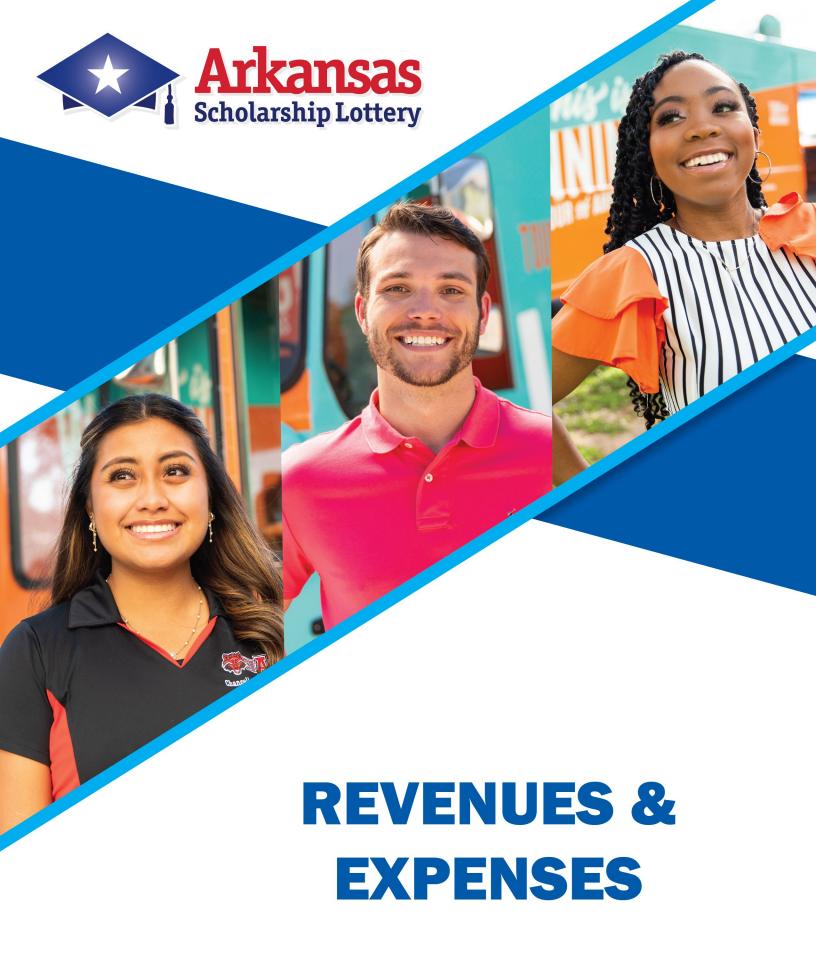
cc: Jim Hudson, Secretary of the Department of Finance and Administration



Arkansas Department of Finance and Administration Office of the Arkansas Lottery Statement of Net Position October 31, 2024

ASSETS

ASSETS	
Current assets:	
Cash and cash equivalents	\$ 11,976,926.24
Restricted assets:	
Cash and cash equivalents	319,595,079.24
Accounts receivable	15,038,415.76
Prepaid items	88,995.83
Total current assets	346,699,417.07
Total current assets	040,033,417.07
Non-current assets:	
Restricted assets:	
Cash and cash equivalents	20,562,753.28
·	1,907,727.75
Deposits with Multi-State Lottery Association	
Capital assets, net	598,454.10
Total non-current assets	23,068,935.13
Total assets	369,768,352.20
Deferred outflows of resources:	
Related to pension	1,874,416.65
Related to OPEB	431,695.74
Total deferred outflows of resources	2,306,112.39
Total deletted outflows of resources	2,300,112.39
Total assets and deferred outflows of resources	\$ 372,074,464.59
LIABILITIES	
Current liabilities:	
Accounts payable	\$ 453,429.77
Prizes payable	28,028,455.53
Accrued and other liabilities	3,403,236.54
Due to other funds of the State	1,029,021.28
Due to Lottery Scholarship Trust Account	313,192,411.36
Lease Obligation	276,514.60
Compensated absences	437,965.43
Other post employment benefits liability	101,349.28
Unearned revenue	312,302.00
Total current liabilities	347,234,685.79
Language Backetter	
Long-Term liabilities:	
Other post employment benefits liability	2,231,119.69
Net pension liability	5,324,162.00
Lease Obligation	245,005.21
Total long-term liabilities	7,800,286.90
Total liabilities	355,034,972.69
Total Habilities	000,001,012.00
Deferred inflows of resources:	
Related to pension	139,020.00
Related to OPEB	1,116,627.94
Total deferred inflows of resources	1,255,647.94
Total doloned lillione of toocaroos	1,200,017.01
Total liabilities and deferred inflows of resources	356,290,620.63
NET POSITION	
Net position:	
Net investment in capital assets	76,934.29
Restricted for:	
Scholarship shortfall reserve	20,000,000.00
Retailer bond reserve	559,953.28
Deposits with Multi-State Lottery Association	1,907,727.75
Unclaimed prizes reserve	6,627,437.88
Unrestricted (deficit)	(13,388,209.24)
Total net position	15,783,843.96
Total liabilities, deferred inflows of resources and not position	¢ 372 07 <i>4 464 5</i> 0
Total liabilities, deferred inflows of resources and net position	\$ 372,074,464.59



Arkansas Department of Finance and Administration Office of the Arkansas Lottery Statement of Revenues, Expenses and Change in Net Position For the Four Months Ended October 31, 2024

	Current month	Year to date
Operating revenues: Instant ticket sales	\$ 41,427,068.00	\$ 157,714,187.00
Online ticket sales	9,510,482.00	38,801,140.50
Retailer application, fidelity, bond and service fees	53,720.47	240,128.13
Other revenue	(3,310.87)	(721.84)
Other revenue	(0,010.07)	(121.04)
Total operating revenues	50,987,959.60	196,754,733.79
Operating expenses:		
Instant game prizes	29,624,274.22	112,663,071.94
Online game prizes	4,948,299.39	20,950,923.69
Retailer commissions	2,900,358.09	11,140,790.36
Gaming contract costs	2,330,843.04	9,634,690.54
Compensation and benefits	461,696.65	1,929,871.73
Marketing, advertising and promotions	722,558.03	1,990,776.21
General and administrative expenses	77,655.84	313,039.71
Services provided by Arkansas Department of Education -		
Division of Higher Education	62,500.00	250,000.00
Services provided by Arkansas Legislative Audit	13,800.00	55,200.00
Amortization - GASB 87 Leases	22,652.65	90,610.58
Depreciation	2,855.85	68,819.77
Total operating expenses	41,167,493.76	159,087,794.53
Operating income (1)	9,820,465.84	37,666,939.26
Non-operating revenue:		
Interest income	1,142,122.81	4,926,069.07
Other income/expense	2,868.92	577.52
Income before transfers	10,965,457.57	42,593,585.85
Transfers to:		
Lottery Scholarship Trust Account (2)	(6,328,971.97)	(30,624,098.95)
Change in net position	\$ 4,636,485.60	11,969,486.90
Total net position - beginning		3,814,357.06
Total net position - ending		\$ 15,783,843.96

¹⁾ Includes all GAAP related accounting items including unclaimed prizes.

²⁾ Reflects adjustment of sales and prizes expense to a modified cash basis and does not include unclaimed prizes.

Arkansas Department of Finance and Administration Office of the Arkansas Lottery Statement of Revenues and Expenses Budget Comparisons For the Four Months Ended October 31, 2024

	CM Actual	%	CM Budget	%	CM Variance	YTD Actual	%	YTD Budget	%	YTD Variance
Operating revenues:										
Instant games	\$ 41,427,068.00		\$ 39,600,000.00	82.67	\$ 1,827,068.00	\$ 157,714,187.00	80.16	, ,	82.18	, ,- ,
Online games	9,510,482.00	18.65	8,235,000.00	17.19	1,275,482.00	38,801,140.50	19.72	32,940,000.00	17.68	5,861,140.50
Retailer fees	53,720.47	0.11	64,000.00	0.13	(10,279.53)	240,128.13	0.12	252,000.00	0.14	(11,871.87)
Other revenue	(3,310.87)	(0.01)	100.00	0.00	(3,410.87)	(721.84)	(0.00)	500.00	0.00	(1,221.84)
				0.00%						
Total operating revenues	50,987,959.60	100.00	47,899,100.00	100.00	3,088,859.60	196,754,733.79	100.00	186,292,500.00	100.00	10,462,233.79
		_		_						_
Operating expenses:										
Instant game prizes	29,624,274.22	58.10	28,778,500.00	60.08	845.774.22	112.663.071.94	57.26	111.187.000.00	59.68	1,476,071.94
Online game prizes	4,948,299.39	9.70	4,485,500.00	9.36	462.799.39	20,950,923.69	10.65	17.942.000.00	9.63	3,008,923.69
Retailer commissions	2,900,358.09	5.69	2,703,000.00	5.64	197,358.09	11,140,790.36	5.66	10,514,000.00	5.64	626,790.36
Gaming contract costs	2,330,843.04	4.57	2,416,000.00	5.04	(85,156.96)	9,634,690.54	4.90	9,396,000.00	5.04	238,690.54
Compensation & benefits	461,696.65	0.91	560,000.00	1.17	(98,303.35)	1,929,871.73	0.98	2,166,000.00	1.16	(236,128.27)
Marketing, advertising & promotions	722,558.03	1.42	753.000.00	1.57	(30.441.97)	1,990,776.21	1.01	2,307,000.00	1.24	(316,223.79)
General and administrative expenses	77,655.84	0.15	129,000.00	0.27	(51,344.16)	313,039.71	0.16	485,000.00	0.26	(171,960.29)
Services provided by other agencies	76,300.00	0.15	84,000.00	0.18	(7,700.00)	305,200.00	0.16	338,000.00	0.18	(32,800.00)
Amortization - GASB 87 Leases	22,652.65	0.04	22,650.00	0.05	2.65	90,610.58	0.05	90,600.00	0.05	10.58
Depreciation	2,855.85	0.01	15,850.00	0.03	(12,994.15)	68,819.77	0.03	63,400.00	0.03	5,419.77
Total operating expenses	41,167,493.76	80.74	39,947,500.00	83.40	1,219,993.76	159,087,794.53	80.86	154,489,000.00	82.93	4,598,794.53
Operating income	9,820,465.84	19.26	7,951,600.00	16.60	1,868,865.84	37,666,939.26	19.14	31,803,500.00	17.07	5,863,439.26
Non-operating revenue:	4 440 400 04	0.04	005 000 00	4 70	0.47 400 64	4 000 000 07	0.50	0.550.000.00	4.04	4 070 000 07
Interest income	1,142,122.81	2.24	825,000.00	1.72	317,122.81	4,926,069.07	2.50	3,550,000.00	1.91	1,376,069.07
Interest expense	2,868.92	0.01	(1,000.00)	(0.00)	3,868.92	577.52	0.00_	(4,000.00)	(0.00)	4,577.52
Income before transfers	\$ 10,965,457.57	21.51	\$ 8,775,600.00	18.32	\$ 2,189,857.57	\$ 42,593,585.85	21.65	\$ 35,349,500.00	18.98	\$ 7,244,085.85

Arkansas Department of Finance and Administration Office of the Arkansas Lottery

Statement of Revenues and Expenses - GAAP

For the Four Months Ended October 31, 2024 Compared to October 31, 2023

Operating revenues:	Current Month October 31, 2024	% Sales	Current Month October 31, 2023	% Sales	Variance	o	Year to Date october 31, 2024	% Sales	Year to Date October 31, 2023	% Sales	Variance
Instant ticket sales	\$ 41,427,068.00	81.2% \$	40.161.929.00	74.5% \$	1.265.139.00	\$	157.714.187.00	80.2% \$	155.678.273.00	73.9%	\$ 2.035.914.00
Online ticket sales	9.510.482.00	18.7%	13,663,436.00	25.4%	(4,152,954.00)	•	38,801,140.50	19.7%	54,729,762.00	26.0%	(15,928,621.50)
Retailer fees	53.720.47	0.1%	63,255.93	0.1%	(9,535.46)		240,128.13	0.1%	248,443.95	0.1%	(8,315.82)
Other revenue	(3,310.87)	0.0%	0.00	0.0%	(3,310.87)		(721.84)	0.0%	(1,545.84)	0.0%	824.00
Total operating revenues	50,987,959.60	100.0%	53,888,620.93	100.0%	(2,900,661.33)		196,754,733.79	100.0%	210,654,933.11	100.0%	(13,900,199.32)
Operating expenses:											
Instant game prizes	29,624,274.22	58.1%	28,454,323.12	52.8%	1,169,951.10		112,663,071.94	57.3%	111,918,686.06	53.1%	744,385.88
Online game prizes	4,948,299.39	9.7%	7,245,529.45	13.4%	(2,297,230.06)		20,950,923.69	10.6%	28,615,422.98	13.6%	(7,664,499.29)
Retailer commissions	2,900,358.09	5.7%	3,020,872.09	5.6%	(120,514.00)		11,140,790.36	5.7%	11,838,647.57	5.6%	(697,857.21)
Gaming contract costs	2,330,843.04	4.6%	2,681,984.40	5.0%	(351,141.36)		9,634,690.54	4.9%	10,126,122.98	4.8%	(491,432.44)
Compensation and benefits	461,696.65	0.9%	522,110.96	1.0%	(60,414.31)		1,929,871.73	1.0%	1,941,515.93	0.9%	(11,644.20)
Marketing, advertising and promotions	722,558.03	1.4%	682,989.84	1.3%	39,568.19		1,990,776.21	1.0%	2,090,419.56	1.0%	(99,643.35)
General and administrative expenses	77,655.84	0.2%	99,305.45	0.2%	(21,649.61)		313,039.71	0.2%	365,584.28	0.2%	(52,544.57)
Services provided by ADE - Division of Higher Education	62,500.00	0.1%	100,000.00	0.2%	(37,500.00)		250,000.00	0.1%	400,000.00	0.2%	(150,000.00)
Services provided by Legislative Audit Agency	13,800.00	0.0%	13,400.00	0.0%	400.00		55,200.00	0.0%	53,600.00	0.0%	1,600.00
Amortization - GASB 87 Leases	22,652.65	0.0%	22,652.65	0.0%	-		90,610.58	0.0%	90,610.60	0.0%	(0.02)
Depreciation	2,855.85	0.0%	34,412.14	0.1%	(31,556.29)		68,819.77	0.0%	140,072.53	0.1%	(71,252.76)
Total operating expenses	41,167,493.76	80.7%	42,877,580.10	0.0% 79.6%	(1,710,086.34)		159,087,794.53	80.9%	167,580,682.49	79.6%	(8,492,887.96)
Operating income	9,820,465.84	19.3%	11,011,040.83	20.4%	(1,190,574.99)		37,666,939.26	19.1%	43,074,250.62	20.4%	(5,407,311.36)
Nonoperating revenue:											
Interest income	1,142,122.81	2.2%	1,051,845.51	2.0%	90,277.30		4,926,069.07	2.5%	2,533,118.60	1.2%	2,392,950.47
Other Non Operating Income	2,868.92	0.6%	(1,070.21)	-0.2%	3,939.13		577.52	0.0% _	(4,462.25)	-0.2% _	5,039.77
Income before transfers	\$ 10,965,457.57	21.5%	12,061,816.13	22.4%	6 (1,096,358.56)	\$	42,593,585.85	21.6%	45,602,906.97	21.6%	\$ (3,009,321.12)
Net Proceeds (1)	\$ 6,328,971.97	<u>:</u>	\$ 9,526,908.70	_\$	3 (3,197,936.73)	\$	30,624,098.95	<u>:</u>	39,827,089.28	=	\$ (9,202,990.33)

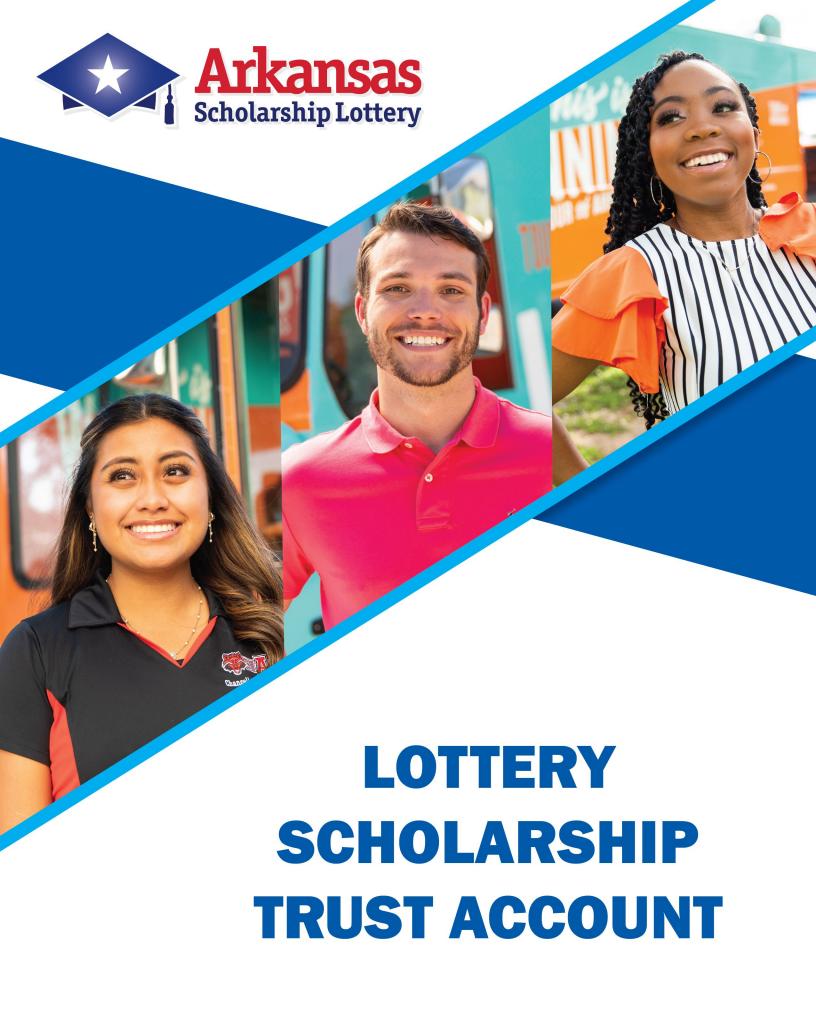
Arkansas Department of Finance and Administration Office of the Arkansas Lottery Net Proceeds Computation to Transfer to Lottery Scholarship Trust Modified Cash Basis For the Four Months Ended October 31, 2024

Total operating leverlues 194,577,406.79	Operating revenues: Instant ticket (Settlements) Online ticket sales Retailer application, fidelity and service fees Other revenue	Year to date \$ 155,536,922.00 38,801,140.50 240,128.13
Instant game prizes (Settlements)	Total operating revenues	194,577,468.79
Services provided by Arkansas Department of Education - Division of Higher Education 250,000.00 Services provided by Legislative Audit Agency 55,200.00 Amortization - GASB 87 Leases 90,610.58 Current year capital asset cost 163,271,839.82 Total operating expenses 163,271,839.82 Non-operating revenue: 4,926,069.07 Interest income 4,926,069.07 Other non-operating income 577.52 EDUCATION TRUST FUNDING-Current Year (24,295,126.98) Less Act 1180 Unclaimed Prizes (5,627,437.88) Less current year Bond Reserve Fees (59,953.28) restricted reserves Add Bond Funds in excess of \$500,000 see 23-115-603(a)(5) Add back Write Off Retailer Bad Debt 79,214.55 see 23-115-103(17) and (19)(A)&(B) Less current year MUSL Reserves 79,214.55 see 23-115-103(17) and (19)(A)&(B) Add OPEB expense in Comp and Benefits 0.00	Instant game prizes (Settlements) Online game prizes Retailer commissions Gaming contract costs Compensation and benefits Marketing, advertising and promotions	20,950,923.69 11,140,790.36 9,634,690.54 1,929,871.73 1,990,776.21
Amortization - GASB 87 Leases Current year capital asset cost Total operating expenses Change in net proceeds from operations Non-operating revenue: Interest income Other non-operating income EDUCATION TRUST FUNDING-Current Year Less Act 1180 Unclaimed Prizes Add Bond Funds in excess of \$500,000 Add back Write Off Retailer Bad Debt Less current year MUSL Reserves Add OPEB expense in Comp and Benefits NET PROCEEDS EARNED-Current Month 163,271,839.82 163,271,839.82 4,926,069.07 577.52 (24,295,126.98) (24,295,126.98) (5,627,437.88) (5,627,437.88) (59,953.28) restricted reserves see 23-115-603(a)(5) 8 6,328,971.97	Services provided by Arkansas Department of Education - Division of Higher Education	250,000.00
Total operating expenses 163,271,839.82 Change in net proceeds from operations 31,305,628.97 Non-operating revenue: 4,926,069.07 Interest income 577.52 CDUCATION TRUST FUNDING-Current Year (24,295,126.98) Less Act 1180 Unclaimed Prizes (5,627,437.88) Less current year Bond Reserve Fees (59,953.28) restricted reserves Add Bond Funds in excess of \$500,000 see 23-115-603(a)(5) Add back Write Off Retailer Bad Debt 79,214.55 Less current year MUSL Reserves 79,214.55 see 23-115-103(17) and (19)(A)&(B) Add OPEB expense in Comp and Benefits 0.00	Amortization - GASB 87 Leases	•
Non-operating revenue: Interest income 4,926,069.07 Other non-operating income 577.52 EDUCATION TRUST FUNDING-Current Year (24,295,126.98) Less Act 1180 Unclaimed Prizes (5,627,437.88) Less current year Bond Reserve Fees (59,953.28) restricted reserves Add Bond Funds in excess of \$500,000 see 23-115-603(a)(5) Add back Write Off Retailer Bad Debt Less current year MUSL Reserves 79,214.55 see 23-115-103(17) and (19)(A)&(B) Add OPEB expense in Comp and Benefits 0.00 NET PROCEEDS EARNED-Current Month	·	163,271,839.82
Interest income 4,926,069.07 Other non-operating income 577.52 EDUCATION TRUST FUNDING-Current Year (24,295,126.98) Less Act 1180 Unclaimed Prizes (5,627,437.88) Less current year Bond Reserve Fees (59,953.28) restricted reserves Add Bond Funds in excess of \$500,000 see 23-115-603(a)(5) Add back Write Off Retailer Bad Debt 79,214.55 see 23-115-103(17) and (19)(A)&(B) Add OPEB expense in Comp and Benefits 0.00 NET PROCEEDS EARNED-Current Month \$ 6,328,971.97	Change in net proceeds from operations	31,305,628.97
<u> </u>	Interest income Other non-operating income EDUCATION TRUST FUNDING-Current Year Less Act 1180 Unclaimed Prizes Less current year Bond Reserve Fees Add Bond Funds in excess of \$500,000 Add back Write Off Retailer Bad Debt Less current year MUSL Reserves Add OPEB expense in Comp and Benefits NET PROCEEDS EARNED-Current Month	577.52 (24,295,126.98) (5,627,437.88) (59,953.28) restricted reserves see 23-115-603(a)(5) 79,214.55 see 23-115-103(17) and (19)(A)&(B) 0.00 \$ 6,328,971.97
T	- rear to Date	

Latters Oak alambin Tours Assessed	Φ.	Transfer	Φ.	Interest	Φ.	Total
Lottery Scholarship Trust Account	\$	293,120,317.59	Ъ	20,072,093.77	Ъ	313,192,411.36
September 2023 funding 10/15/23	\$	9,266,597.78	\$	864,374.07	\$	10,130,971.85
October 2023 funding 11/15/23	\$	8,615,141.08	\$	911,767.62	\$	9,526,908.70
November 2023 funding 12/15/23	\$	8,313,139.36	\$	886,147.40	\$	9,199,286.76
December 2023 funding 1/15/24	\$	7,958,190.71	\$	893,502.76	\$	8,851,693.47
January 2024 funding 2/15/24	\$	9,688,101.19	\$	1,043,247.95	\$	10,731,349.14
Transfer to ADHE for FY 2024 Academic Scholarship Funding 2/28/23	\$	(30,000,000.00)			\$	(30,000,000.00)
February 2024 funding 3/15/24	\$	6,092,946.95	\$	940,220.39	\$	7,033,167.34
Transfer to ADHE for FY 2024 Concurrent Scholarship Funding 3/15/24	\$	(2,500,000.00)			\$	(2,500,000.00)
March 2024 funding 4/15/24	\$	11,472,242.22	\$	870,311.23	\$	12,342,553.45
April 2024 funding 5/15/24	\$	10,739,878.17	\$	997,871.23	\$	11,737,749.40
May 2024 funding 6/15/24	\$	8,566,636.78	\$	1,010,742.05	\$	9,577,378.83
June 2024 funding 7/15/24	\$	18,930,681.29	\$	948,333.90	\$	19,879,015.19
Transfer to ADHE for FY 2025 Concurrent Scholarship Funding 7/26/24	\$	(4,000,000.00)			\$	(4,000,000.00)
Transfer to ADHE for FY 2025 Workforce Scholarship Funding 7/26/24	\$	(1,000,000.00)			\$	(1,000,000.00)
July 2024 funding 8/15/24	\$	7,206,608.40	\$	1,175,581.60	\$	8,382,190.00
Aug 14, 2024 ADHE Refund of FY 24 unused Scholarship Money	\$	4,753,294.29			\$	4,753,294.29
August 2024 funding 9/15/24	\$	8,142,984.91	\$	1,103,917.87	\$	9,246,902.78
September 2024 funding 10/15/24	\$	5,543,212.40	\$	1,122,821.80	\$	6,666,034.20
Transfer to ADHE for FY 2025 Academic Scholarship Funding 10/10/24	\$	(30,000,000.00)		, ,	\$	(30,000,000.00)
June 24 adjustment to funding 11/15/24	\$	224,770.00			\$	224,770.00
October 2024 funding 11/15/24	\$	5,330,304.17	\$	998,667.80	\$	6,328,971.97
	Ψ	2,223,00	7	223,001.00	7	-,,

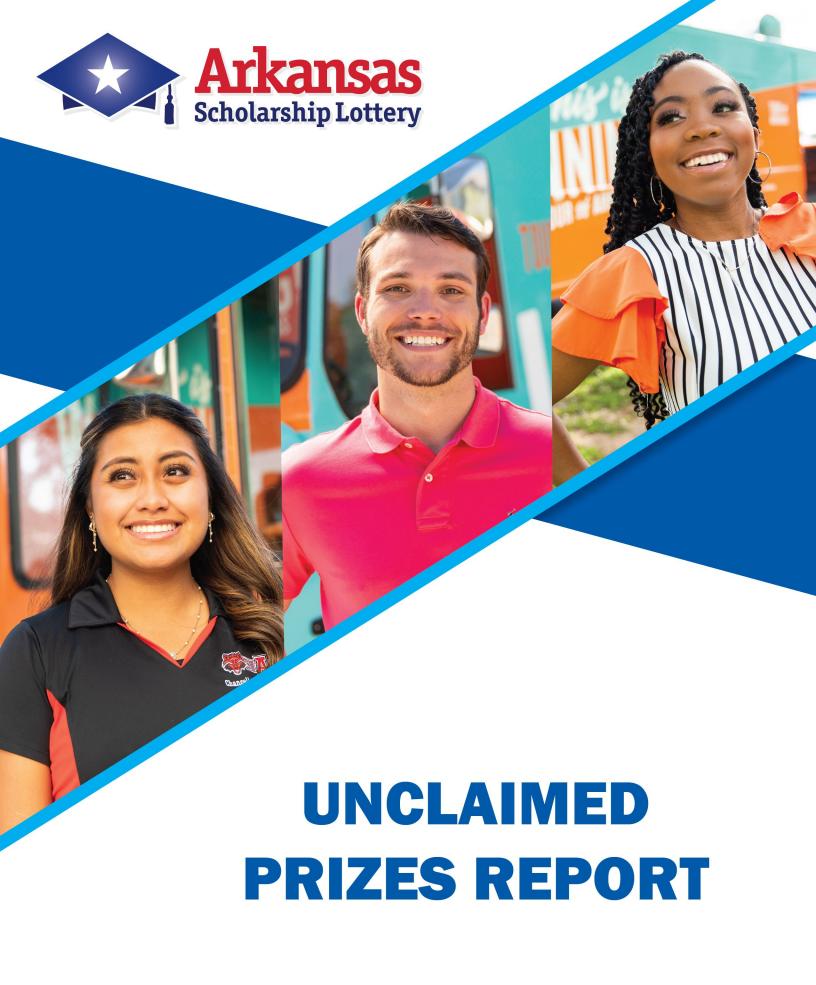
Arkansas Department of Finance and Administration Office of the Arkansas Lottery Net Proceeds Analysis

Month	2025 Net Proceeds	2025 Unclaimed Prizes	Total Net Proceeds	2025 Budget	Over/Under Budget	Cumulative Balance
July, 2024	\$ 8,382,190.00	\$ 121,702.00	\$ 8,503,892.00	\$ 8,991,600.00	\$ (487,708.00)	\$ (487,708.00)
August	9,246,902.78	1,410,361.00	10,657,263.78	9,223,700.00	1,433,563.78	945,855.78
September	6,666,034.20	2,581,571.87	9,247,606.07	8,358,600.00	889,006.07	1,834,861.85
October	6,328,971.97	1,513,803.01	7,842,774.98	8,775,600.00	(932,825.02)	902,036.83
November			-		-	
December			-		-	
January, 2025			-		-	
February			-		-	
March			-		-	
April			-		-	
May			-		-	
June					-	
Sub Total	\$ 30,624,098.95	\$ 5,627,437.88	\$ 36,251,536.83	\$ 35,349,500.00		
Reserve GPW						
Total	\$ 30,624,098.95	\$ 5,627,437.88	\$ 36,251,536.83	\$ 35,349,500.00		\$ 902,036.83



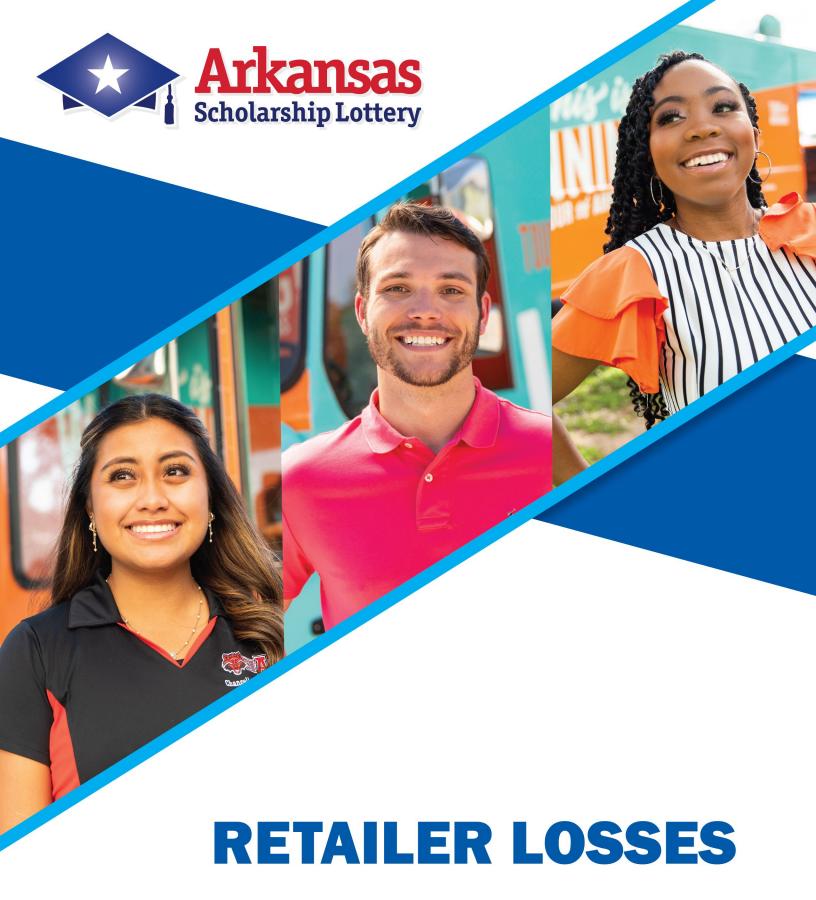
Arkansas Department of Finance and Administration Office of the Arkansas Lottery Lottery Scholarship Trust Account

			Fiscal Year June 30,2024	Fiscal Year June 30,2025 (YTD Oct 31, 2024)
Beginning Balance			\$ 249,160,965	\$ 317,568,312
Net Proceeds			129,404,053	30,624,099 (1)
Transfers to ADHE: Academic Challenge Scholarships - Fall	FY24 <i>f</i> : 9/28/23	FY25 10/10/24	(30,000,000)	(30,000,000)
Academic Challenge Scholarships - Pall Academic Challenge Scholarships - Spring	9/26/23	10/10/24	(30,000,000)	(30,000,000)
Concurrent Challenge Scholarships	7/14/23	7/26/24	(2,500,000)	(4,000,000)
Concurrent Challenge Scholarships	3/15/24		(2,500,000)	, , , ,
Workforce Scholarships	9/28/23	7/26/24	(750,000)	(1,000,000)
			 (65,750,000)	(35,000,000)
Refund of Unused Scholarship Proceeds Re	FY24	FY25	4.750.004	
	8/14/2024		4,753,294	
Ending Balance			\$ 317,568,312	\$ 313,192,411



Arkansas Department of Finance and Administration Office of the Arkansas Lottery Unclaimed Prizes October 31, 2024

		Monthly	Year to Date
Re	serve Balance July 1, 2024		\$1,000,000.00
1. 2.	Unclaimed lottery prize money: Expenditures from unclaimed lottery prize money:	\$1,513,803.01	5,627,437.88
3.	Reserved for future prizes, promotions or reserves:	1,513,803.01	5,627,437.88
4.	Less Deposits to net lottery proceeds from unclaimed Lottery prize money:	d	
Re	serve Balance October 31, 2024		\$6,627,437.88

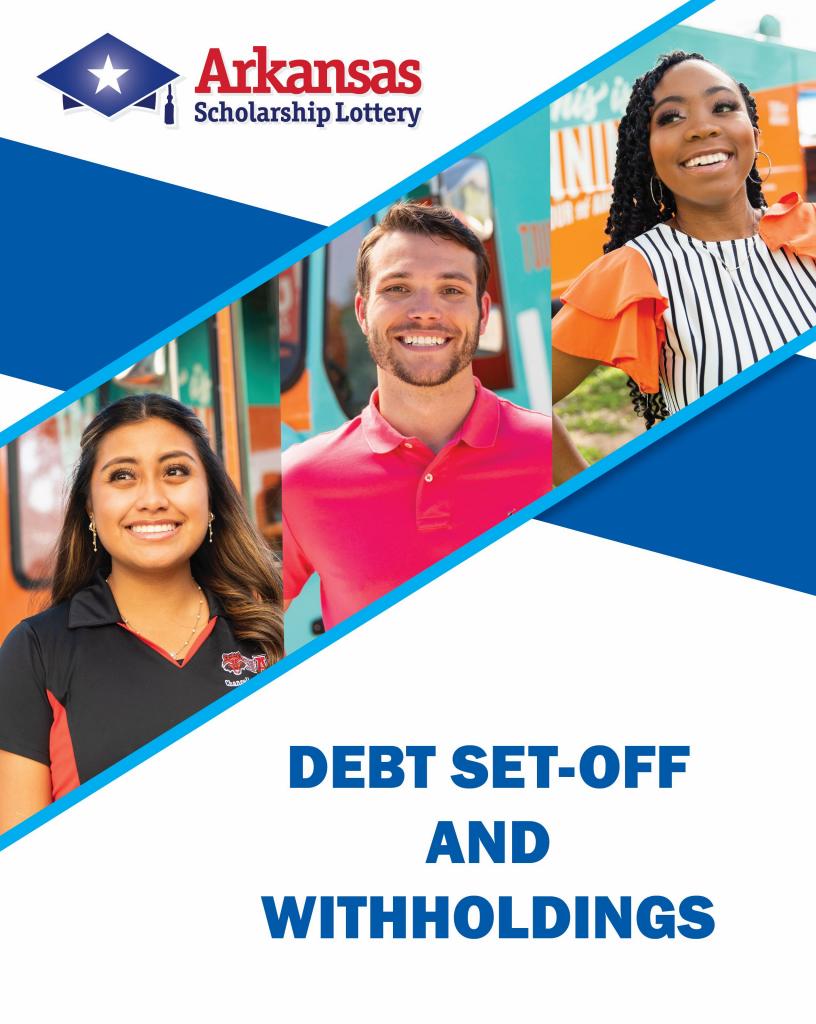




RETAILER LOSSES (October 2024)

Retailer	Loss
None	\$0.00
Total Retailers = $2,040$ (a/o $10/31/2024$)	Total Loss = \$0.00







Department of Finance & Administration Office of the Arkansas Lottery Debt Set-off/Collections And Retailer Losses (October 2024)

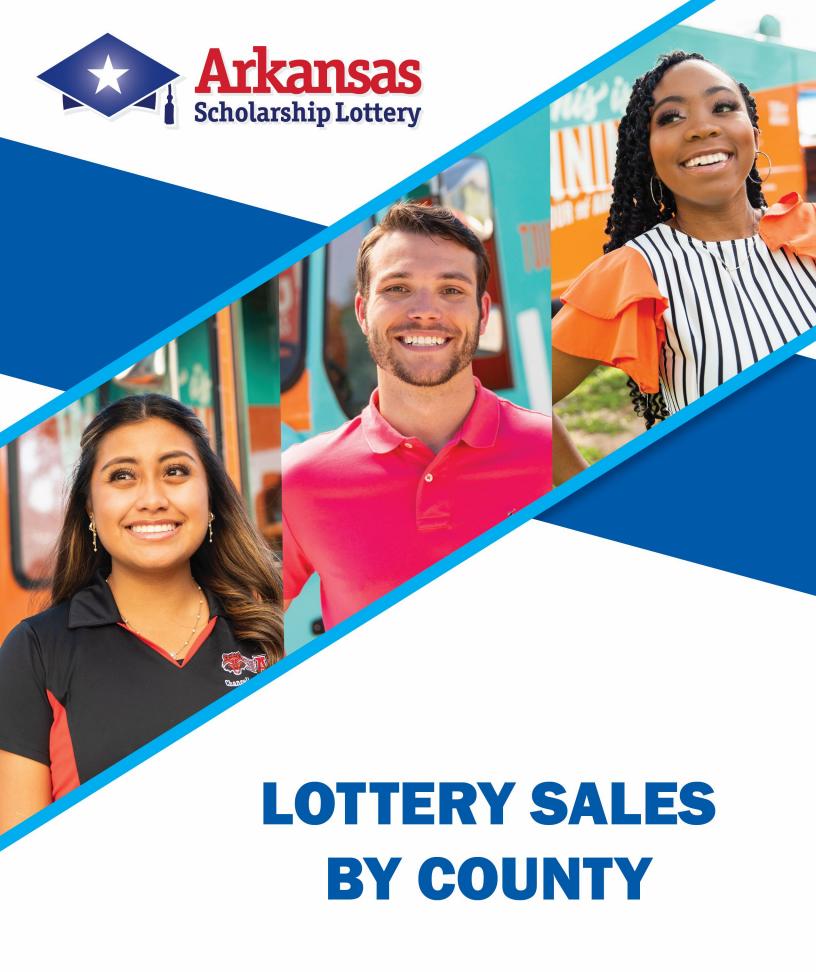
Arkansas Debt Set-Off	Oct-24		Tota	al Since Inception
Department of Finance and Administration	\$	7,285	\$	1,904,123
Office of Child Support Enforcement	\$	6,150	\$	749,117
Total Debt Set-Off	\$	13,435	\$	2,653,240

Income Taxes Withheld	Oct-24		Total	Total Since Inception			
Federal	\$	854,943	\$	142,989,633			
State	\$	138,930	\$	37,770,528			
Total Income Taxes Withheld	\$	993,873	\$	180,760,161			

As of 10/31/2024

Retailer losses \$0







ARKANSAS DEPARTMENT OF FINANCE AND ADMINISTRATION OFFICE OF THE ARKANSAS LOTTERY RETAIL SALES BY COUNTY





October 1 through October 31, 2024

COUNTY	CASH 3	CASH 4	FAST PLAY	INSTANT	LOTTO	LUCKY FOR	MEGA	NATURAL STATE	POWERBALL	TOTAL
	0,13113	C/1011 4	17.01127.1	SETTLEMENTS	20110	LIFE	MILLIONS	STATE	1 0 11 2110/122	101712
ARKANSAS	\$17,483.50	\$9,999.50	\$15,132.00	\$453,013.00	\$7,432.00	\$3,262.00	\$7,701.00	\$7,009.00	\$13,595.00	\$534,627.00
ASHLEY	\$15,970.00	\$19,751.50	\$5,842.00	\$243,969.00	\$3,418.00	\$2,404.00	\$4,704.00	\$3,231.00	\$9,829.00	\$309,118.50
BAXTER	\$3,677.00	\$1,900.00	\$18,622.00	\$521,857.00	\$14,926.00	\$9,598.00	\$17,866.00	\$23,030.00	\$30,106.00	\$641,582.00
BENTON	\$7,825.50	\$4,194.00	\$18,984.00	\$1,658,207.00	\$70,176.00	\$23,514.00	\$82,041.00	\$56,654.00	\$147,883.00	\$2,069,478.50
BOONE	\$320.50	\$1,215.50	\$21,549.00	\$372,910.00	\$6,968.00	\$2,866.00	\$12,179.00	\$8,503.00	\$20,977.00	\$447,488.00
BRADLEY	\$2,606.00	\$2,441.00	\$3,124.00	\$198,964.00	\$2,890.00	\$1,000.00	\$2,614.00	\$2,287.00	\$4,463.00	\$220,389.00
CALHOUN	\$2,306.50	\$602.00	\$3,950.00	\$69,851.00	\$1,346.00	\$668.00	\$818.00	\$963.00	\$1,637.00	\$82,141.50
CARROLL	\$1,424.00	\$533.50	\$18,279.00	\$251,424.00	\$5,470.00	\$2,502.00	\$7,799.00	\$7,078.00	\$14,723.00	\$309,232.50
CHICOT	\$8,765.50	\$3,057.00	\$6,037.00	\$162,558.00	\$3,804.00	\$3,368.00	\$6,586.00	\$4,418.00	\$12,265.00	\$210,858.50
CLARK	\$2,820.00	\$1,957.50	\$15,457.00	\$395,658.00	\$7,514.00	\$2,280.00	\$7,260.00	\$5,813.00	\$12,035.00	\$450,794.50
CLAY	\$718.00	\$59.50	\$1,766.00	\$105,030.00	\$1,900.00	\$844.00	\$1,933.00	\$3,609.00	\$4,484.00	\$120,343.50
CLEBURNE	\$3,536.50	\$2,104.00	\$15,013.00	\$283,593.00	\$14,620.00	\$4,782.00	\$10,357.00	\$13,640.00	\$19,174.00	\$366,819.50
CLEVELAND	\$719.50	\$186.00	\$1,381.00	\$54,003.00	\$1,032.00	\$1,412.00	\$902.00	\$697.00	\$1,963.00	\$62,295.50
COLUMBIA	\$15,278.00	\$8,219.00	\$10,387.00	\$402,897.00	\$5,114.00	\$3,080.00	\$5,972.00	\$6,188.00	\$10,414.00	\$467,549.00
CONWAY	\$16,018.50	\$2,878.00	\$12,286.00	\$461,772.00	\$14,582.00	\$4,698.00	\$9,943.00	\$10,850.00	\$16,287.00	\$549,314.50
CRAIGHEAD	\$26,039.50	\$18,596.50	\$35,441.00	\$1,796,705.00	\$35,862.00	\$13,842.00	\$30,393.00	\$28,182.00	\$55,518.00	\$2,040,579.00
CRAWFORD	\$1,847.50	\$1,011.00	\$14,933.00	\$412,667.00	\$17,654.00	\$5,934.00	\$16,687.00	\$13,470.00	\$28,448.00	\$512,651.50
CRITTENDEN	\$58,037.50	\$39,754.00	\$17,400.00	\$831,326.00	\$11,544.00	\$12,808.00	\$29,341.00	\$18,736.00	\$54,329.00	\$1,073,275.50
CROSS	\$5,758.50	\$3,869.50	\$4,683.00	\$351,832.00	\$3,592.00	\$1,282.00	\$4,443.00	\$3,816.00	\$9,052.00	\$388,328.00
DALLAS	\$2,605.00	\$1,090.50	\$4,130.00	\$217,808.00	\$3,742.00	\$1,028.00	\$2,349.00	\$3,069.00	\$4,315.00	\$240,136.50
DESHA	\$4,880.50	\$2,617.50	\$2,779.00	\$272,957.00	\$2,926.00	\$1,488.00	\$4,404.00	\$4,326.00	\$8,136.00	\$304,514.00
DREW	\$3,965.50	\$2,304.50	\$7,503.00	\$380,809.00	\$5,918.00	\$3,292.00	\$7,092.00	\$5,791.00	\$11,726.00	\$428,401.00
FAULKNER	\$12,305.00	\$6,441.50	\$34,397.00	\$1,396,607.00	\$46,414.00	\$16,696.00	\$37,121.00	\$42,951.00	\$63,350.00	\$1,656,282.50
FRANKLIN	\$734.50	\$74.00	\$9,201.00	\$218,516.00	\$7,658.00	\$1,658.00	\$6,534.00	\$5,821.00	\$11,762.00	\$261,958.50
FULTON	\$540.00	\$789.00	\$6,688.00	\$57,853.00	\$1,152.00	\$920.00	\$1,866.00	\$1,273.00	\$3,323.00	\$74,404.00
GARLAND	\$13,243.00	\$8,155.00	\$39,934.00	\$1,139,200.00	\$48,744.00	\$17,762.00	\$46,878.00	\$80,966.00	\$79,474.00	\$1,474,356.00
GRANT	\$2,734.50	\$1,918.00	\$6,569.00	\$201,763.00	\$7,098.00	\$2,966.00	\$5,008.00	\$5,202.00	\$8,886.00	\$242,144.50
GREENE	\$1,097.00	\$511.00	\$26,558.00	\$705,980.00	\$12,224.00	\$4,658.00	\$12,394.00	\$11,436.00	\$24,418.00	\$799,276.00
HEMPSTEAD	\$73,833.00	\$29,298.50	\$9,501.00	\$381,981.00	\$3,860.00	\$3,532.00	\$5,886.00	\$4,478.00	\$11,066.00	\$523,435.50
HOT SPRING	\$4,746.00	\$1,094.50	\$9,442.00	\$362,599.00	\$11,824.00	\$4,716.00	\$8,833.00	\$8,654.00	\$15,007.00	\$426,915.50
HOWARD	\$68,114.50	\$19,724.00	\$6,881.00	\$258,129.00	\$2,890.00	\$3,256.00	\$4,657.00	\$3,150.00	\$6,677.00	\$373,478.50
INDEPENDENCE	\$1,867.00	\$819.00	\$29,185.00	\$610,447.00	\$10,332.00	\$4,160.00	\$11,433.00	\$9,451.00	\$19,565.00	\$697,259.00
IZARD	\$23.00	\$7.00	\$6,555.00	\$79,118.00	\$2,374.00	\$776.00	\$2,721.00	\$4,144.00	\$3,924.00	\$99,642.00
JACKSON	\$21,284.00	\$12,181.50	\$14,895.00	\$321,423.00	\$5,136.00	\$1,414.00	\$4,382.00	\$5,846.00	\$8,296.00	\$394,857.50
JEFFERSON	\$49,126.50	\$51,811.50	\$48,601.00	\$1,374,939.00	\$36,162.00	\$23,168.00	\$27,682.00	\$35,306.00	\$50,730.00	\$1,697,526.00
JOHNSON	\$554.00	\$817.50	\$3,511.00	\$302,021.00	\$7,934.00	\$3,044.00	\$8,045.00	\$6,491.00	\$14,009.00	\$346,426.50
LAFAYETTE	\$8,484.00	\$5,608.50	\$2,096.00	\$87,000.00	\$1,080.00	\$972.00	\$2,170.00	\$683.00	\$4,152.00	\$112,245.50
LAWRENCE	\$433.00	\$195.50	\$12,177.00	\$269,692.00	\$4,038.00	\$1,576.00	\$4,233.00	\$6,048.00	\$7,614.00	\$306,006.50
LEE	\$3,834.00	\$10,992.00	\$4,613.00	\$72,670.00	\$832.00	\$1,094.00	\$2,097.00	\$749.00	\$3,288.00	\$100,169.00
LINCOLN	\$811.50	\$486.50	\$1,810.00	\$85,621.00	\$2,654.00	\$1,850.00	\$2,071.00	\$3,287.00	\$3,756.00	\$102,347.00
LITTLE RIVER	\$8,056.00	\$3,939.00	\$6,669.00	\$154,684.00	\$1,462.00	\$992.00	\$3,354.00	\$1,479.00	\$6,531.00	\$187,166.00
LOGAN	\$88.50	\$70.00	\$17,329.00	\$262,327.00	\$6,962.00	\$1,698.00	\$5,207.00	\$6,544.00	\$9,111.00	\$309,336.50



ARKANSAS DEPARTMENT OF FINANCE AND ADMINISTRATION OFFICE OF THE ARKANSAS LOTTERY RETAIL SALES BY COUNTY

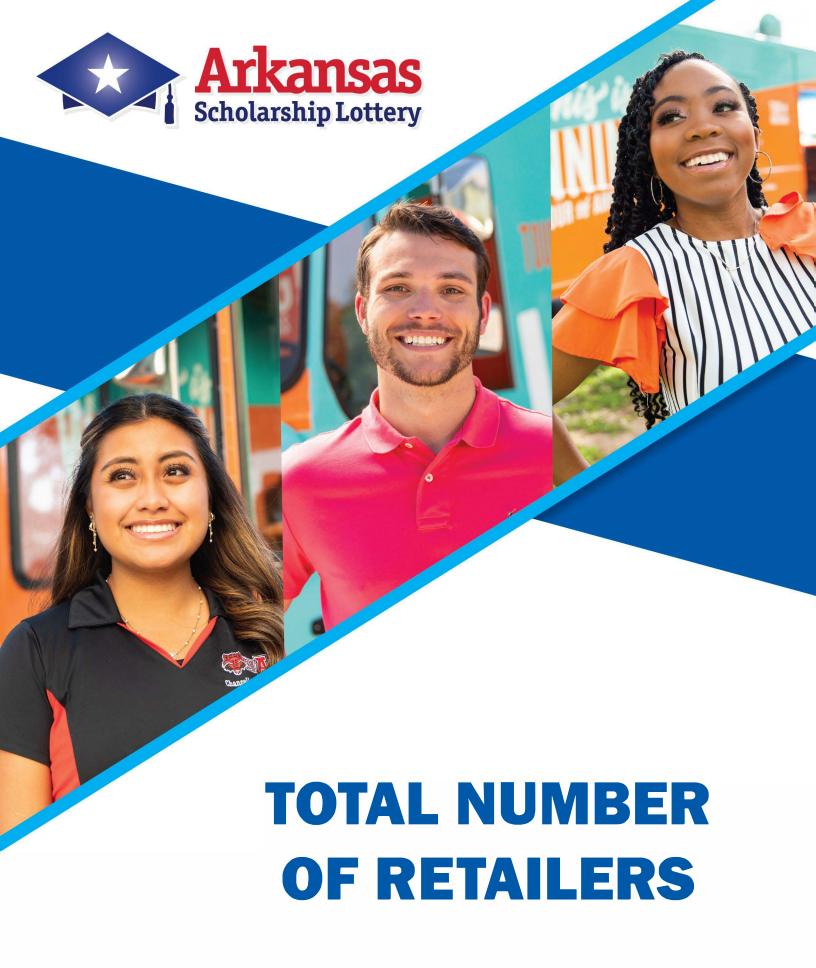




October 1 through October 31, 2024

COUNTY	CASH 3	CASH 4	FAST PLAY	INSTANT	LOTTO	LUCKY FOR	MEGA	NATURAL STATE	POWERBALL	TOTAL
COONT	CASII 3	CASII 4	IASTITEAT	SETTLEMENTS	20110	LIFE	MILLIONS	STATE	POWERDALE	TOTAL
LONOKE	\$20,405.50	\$11,044.00	\$41,281.00	\$1,119,952.00	\$37,446.00	\$10,488.00	\$27,290.00	\$36,692.00	\$47,103.00	\$1,351,701.50
MADISON	\$50.00	\$35.00	\$2,064.00	\$101,933.00	\$4,548.00	\$1,704.00	\$4,228.00	\$2,318.00	\$7,782.00	\$124,662.00
MARION	\$2,398.00	,	\$8,455.00	\$233,046.00	\$4,348.00	\$2,106.00	\$5,626.00	\$8,276.00	\$10,686.00	\$277,063.50
MILLER	\$43,789.50		\$10,805.00	\$550,788.00	\$8,586.00	\$8,350.00	\$12,193.00	\$11,439.00	\$20,240.00	\$684,002.00
MISSISSIPPI	\$58,739.00		\$10,804.00	\$763,697.00	\$7,562.00	\$4,470.00	\$13,564.00	\$7,361.00	\$23,131.00	\$916,623.00
MONROE	\$15,664.00		\$12,585.00	\$189,158.00	\$3,698.00	\$1,408.00	\$4,451.00	\$3,221.00	\$7,643.00	\$247,384.50
MONTGOMERY	\$21.50		\$2,209.00	\$36,974.00	\$1,700.00	\$524.00	\$1,464.00	\$1,335.00	\$2,662.00	\$46,890.50
NEVADA	\$4,603.00	\$3,467.00	\$2,178.00	\$177,926.00	\$1,884.00	\$1,086.00	\$2,567.00	\$2,241.00	\$4,096.00	\$200,048.00
NEWTON	\$41.00		\$2,911.00	\$54,566.00	\$1,206.00	\$632.00	\$2,011.00	\$1,406.00	\$3,384.00	\$66,202.00
OUACHITA	\$18,113.50	\$11,850.50	\$17,037.00	\$720,263.00	\$9,076.00	\$4,460.00	\$8,084.00	\$8,443.00	\$14,813.00	\$812,140.00
PERRY	\$641.00	\$810.50	\$6,128.00	\$106,291.00	\$3,736.00	\$1,470.00	\$3,142.00	\$3,423.00	\$5,249.00	\$130,890.50
PHILLIPS	\$23,079.50	\$7,274.50	\$3,803.00	\$184,906.00	\$2,128.00	\$2,586.00	\$6,206.00	\$4,907.00	\$10,944.00	\$245,834.00
PIKE	\$314.50	\$173.00	\$5,384.00	\$119,557.00	\$6,048.00	\$1,246.00	\$3,336.00	\$4,424.00	\$5,227.00	\$145,709.50
POINSETT	\$5,084.00	\$1,763.00	\$18,992.00	\$470,509.00	\$6,276.00	\$1,906.00	\$6,341.00	\$4,948.00	\$11,652.00	\$527,471.00
POLK	\$1,462.50	\$354.00	\$12,823.00	\$203,470.00	\$5,720.00	\$2,336.00	\$6,565.00	\$7,940.00	\$11,743.00	\$252,413.50
POPE	\$3,847.50	\$1,328.00	\$23,677.00	\$855,871.00	\$23,646.00	\$9,130.00	\$25,827.00	\$24,896.00	\$41,868.00	\$1,010,090.50
PRAIRIE	\$1,174.00	\$646.50	\$3,330.00	\$132,816.00	\$2,482.00	\$666.00	\$2,505.00	\$1,489.00	\$4,177.00	\$149,285.50
PULASKI	\$209,829.50	\$152,966.50	\$257,429.00	\$7,124,959.00	\$380,786.00	\$279,424.00	\$391,300.00	\$439,876.00	\$657,662.00	\$9,894,232.00
RANDOLPH	\$141.50	\$89.00	\$4,566.00	\$173,209.00	\$5,332.00	\$2,444.00	\$5,738.00	\$4,751.00	\$8,915.00	\$205,185.50
SAINT FRANCIS	\$27,305.00	\$10,201.00	\$14,627.00	\$344,787.00	\$4,258.00	\$2,612.00	\$7,701.00	\$8,458.00	\$15,154.00	\$435,103.00
SALINE	\$26,473.50	\$9,675.50	\$49,085.00	\$1,323,920.00	\$52,896.00	\$17,984.00	\$37,345.00	\$51,697.00	\$64,237.00	\$1,633,313.00
SCOTT	\$155.00	\$90.00	\$1,552.00	\$142,958.00	\$2,932.00	\$504.00	\$3,257.00	\$1,509.00	\$6,725.00	\$159,682.00
SEARCY	\$35.50	\$151.50	\$997.00	\$63,573.00	\$2,092.00	\$380.00	\$2,117.00	\$1,474.00	\$3,666.00	\$74,486.00
SEBASTIAN	\$13,211.00	\$4,505.50	\$28,254.00	\$913,279.00	\$42,184.00	\$20,470.00	\$44,106.00	\$48,555.00	\$82,731.00	\$1,197,295.50
SEVIER	\$7,790.50	\$364.50	\$1,002.00	\$169,252.00	\$3,136.00	\$1,606.00	\$4,626.00	\$3,139.00	\$6,825.00	\$197,741.00
SHARP	\$1,378.00	\$386.50	\$15,906.00	\$379,711.00	\$7,666.00	\$3,530.00	\$9,422.00	\$9,596.00	\$16,302.00	\$443,897.50
STONE	\$1,200.50	\$675.00	\$2,651.00	\$80,118.00	\$4,570.00	\$1,350.00	\$3,418.00	\$3,643.00	\$5,780.00	\$103,405.50
UNION	\$89,823.00	\$45,509.00	\$20,590.00	\$811,537.00	\$9,372.00	\$7,524.00	\$13,539.00	\$10,817.00	\$24,885.00	\$1,033,596.00
VAN BUREN	\$1,514.00	\$901.50	\$5,574.00	\$217,488.00	\$8,268.00	\$1,900.00	\$6,745.00	\$7,894.00	\$10,665.00	\$260,949.50
WASHINGTON	\$24,705.50		\$27,905.00	\$1,859,255.00	\$74,550.00	\$27,056.00	\$76,496.00	\$58,620.00	\$137,112.00	\$2,299,681.00
WHITE	\$13,694.00	\$5,112.50	\$49,343.00	\$999,646.00	\$27,600.00	\$8,220.00	\$21,709.00	\$27,517.00	\$40,340.00	\$1,193,181.50
WOODRUFF	\$1,788.00	\$1,387.50	\$4,014.00	\$129,657.00	\$2,474.00	\$974.00	\$2,682.00	\$1,913.00	\$4,302.00	\$149,191.50
YELL	\$125.00	\$677.00	\$5,277.00	\$246,752.00	\$6,958.00	\$2,376.00	\$5,592.00	\$6,433.00	\$10,476.00	\$284,666.00

GRAND TOTALS	*Cash 3	*Cash 4	*Fast Play	*Instant	*Lotto	*Lucky for	*Mega Millions	*Natural State	*Powerball	*Total Sales
				Settlements		Life		Jackpot		
	\$1,093,109.50	\$625,526.50	\$1,224,528.00	\$39,244,204.00	\$1,228,424.00	\$635,782.00	\$1,247,149.00	\$1,295,970.00	\$2,174,475.00	\$48,769,168.00



Arkansas Scholarship Lottery Retailer, Terminal Counts, and Vendor Service Highlights **Intralot**



October 2024

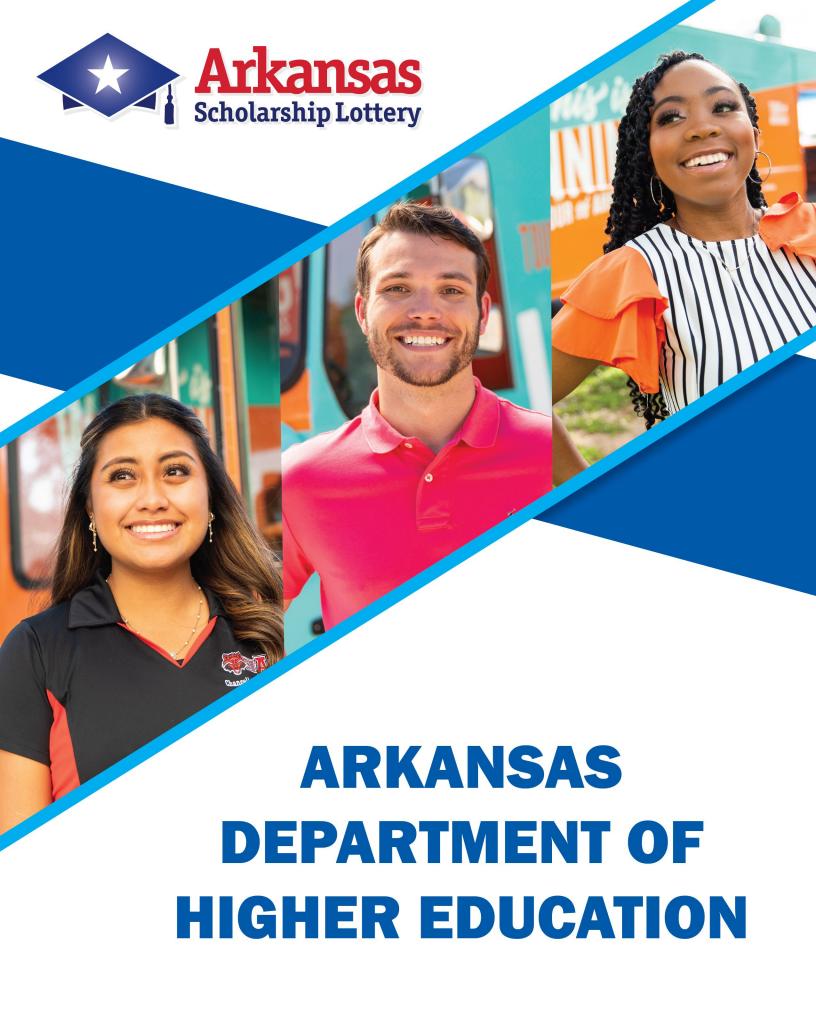
Retailer Count by Status								
Active	2,002							
Renewal	28							
Total	2,040							

Terminal Count by Type							
Photon	2,120						
TVM	125						
DreamTouch Smart	84						
Total	2,329						

Monthly Highlights

- ▶ 4,614,131 Total transactions processed through the Arkansas Scholarship Lottery System in October
- ▶ 897 service tickets resolved by Field Service and the Call Center for the month of October
- 606 Preventative Maintenance Actions completed by Field Service Technicians for the month of October







Division of Higher Education

101 E. Capital Ave., Suite 300 • Little Rock, Arkansas • 72201-3818 • (501) 371-2000 • Fax (501) 371-2001

Jacob Oliva Secretary Ken Warden, Ed.D. Commissioner

October 4, 2024

Ms. Sharon Strong, Executive Director Arkansas Scholarship Lottery 124 W. Capitol Ave., Suite 1400 Little Rock, AR 72201

Dear Ms. Strong:

I hereby certify to the Office of the Arkansas Lottery that an estimated thirty million (\$30,000,000) in net lottery proceeds will be required to fund the first disbursement of scholarships awarded under A.C.A. § 6-85-201 et. seq. for the fall 2024 semester.

Therefore, I am requesting the amount of thirty million (\$30,000,000) be transferred to the Arkansas Division of Higher Education's commercial bank account with First Security Bank by Friday, October 11, 2024. We will monitor closely and advise if additional requests for net proceeds are needed based on the submissions of the universities and colleges enrollment verification rosters.

If you require additional information or have questions, please contact me at 501.371.2026.

Thank you for your consideration in this matter.

Sincerely,

Nicholas Fuller

Assistant Commissioner for Finance





DFA/Office of the Arkansas Lottery Instant & Fast Play Games October 2024

Sales for the following instant games began October 1, 2024. No ending dates have been determined for these games.

- \$1 Cash on the Spot
- \$2 Gold Rush
- \$5 **Hit \$250**
- \$10 Ultimate Riches

Sales for the following instant games began October 29, 2024. No ending dates have been determined for these games.

- \$1 White Elephant
- \$2 Frosty the Doughman
- \$3 Peppermint Payout Multiplier
- \$5 Silver & Gold
- \$20 **\$1,000,000** Jackpot

There were no new Fast Play games that started sales in October 2024.



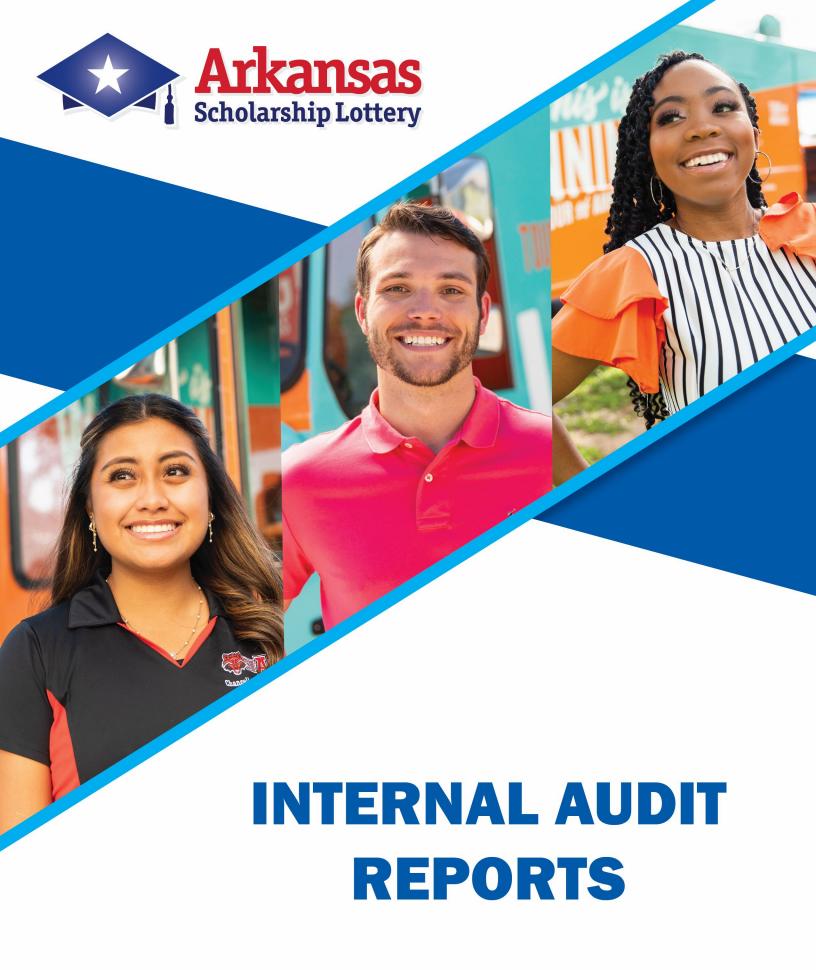




Arkansas Department of Finance and Administration Office of the Arkansas Lottery Contracts October 1 through October 31, 2024

There were no contracts entered into in excess of \$20,000 by Arkansas Department of Finance and Administration Office of the Arkansas Lottery during the month of October 2024.



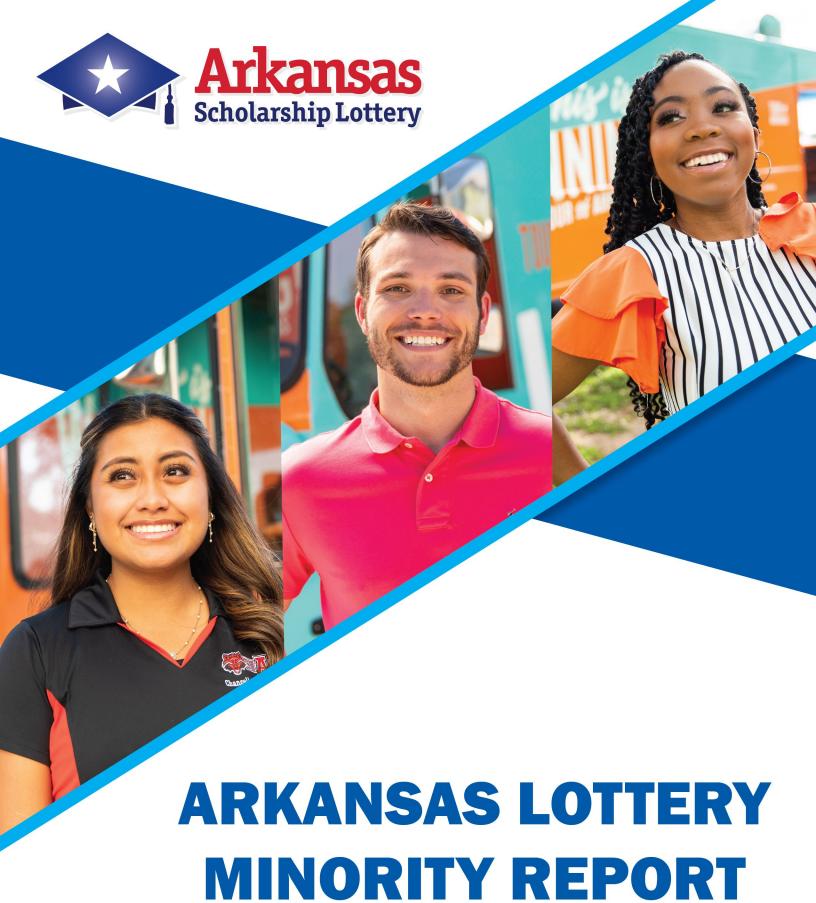




Arkansas Department of Finance and Administration Office of the Arkansas Lottery Internal Auditor Reports October 1 through October 31, 2024

Office of the Arkansas Lottery had no audit reports issued during the reporting period of October 2024.





ARKANSAS DEPARTMENT OF FINANCE AND ADMINISTRATION OFFICE OF THE ARKANSAS LOTTERY

OFFICE OF THE ARKANSAS LOTTERY MINORITY AND FEMALE OWNED DIVERSITY COMPLIANCE REPORT October 1 through October 31, 2024

Vendors	Goods or Services	Diversity Classification	October 2024		FY 2025 Total	
Government Supply Services	Office Furniture/Supplies	CMBE	\$ 141.69	\$	767.72	
A-Absolute Moving & Hauling	Moving Office Furniture	CMBE	\$ 544.02	\$	544.02	
		Totals	\$ 685.71	\$	1,311.74	

INTRALOT MINORITY AND FEMALE OWNED DIVERSITY COMPLIANCE REPORT October 1 through October 31, 2024

Vendors	Goods or Services	Diversity Classification		October 2024	FY 2025 Total	
J Kelly Referrals and Informations Services	Call Center/Information Services	CMBE	\$	46,555.28	\$	132,504.30
		Totals	\$	46,555.28	\$	132,504.30

SCIENTIFIC GAMES MINORITY AND FEMALE OWNED DIVERSITY COMPLIANCE REPORT October 1 through October 31, 2024

Vendors	Goods or Services	Diversity Classification	October 2024			FY 2025 Total		
Expedited Transportation Service	Transportation Services	DBE	\$	5,796.08	\$	19,431.58		
Pure Cleaning Services	Janitorial Servies	MBE	\$	1,226.26	\$	5,204.80		
Ingage, LLC	Fulfillment Services and Prizes	WBE	\$	268.50	\$	6,900.61		
		Totals	\$	7,290.84	\$	31,536.99		