#### OFFICE OF THE ARKANSAS LOTTERY



Post Office Box 3238 Little Rock, Arkansas 72203-3238 Phone: (501) 683-2000 Fax: (501) 683-1878

http://myarkansaslottery.com

February 10, 2025

The Honorable Sarah Huckabee Sanders Governor of Arkansas State Capitol Little Rock, AR 72201

**RE:** Monthly Disclosure Report

Dear Governor Sanders:

On behalf of the Arkansas Department of Finance and Administration and the Office of the Arkansas Lottery, pursuant to A.C.A. § 23-115-206 and 23-115-302, please accept the attached disclosure reports for the month of January 2025. The report contains the following:

- 1. Net Position
- 2. Revenues and Expenses
- 3. Lottery Scholarship Trust Account
- 4. Unclaimed Prizes Report
- 5. Retailer Losses
- 6. Debt Set-Off/Taxes Withheld
- 7. Lottery Sales by County
- 8. Total Number of Retailers
- 9. Arkansas Department of Higher Education (ADHE)
- 10. Instant Ticket Games Releases
- 11. Contracts
- 12. Internal Auditor Reports
- 13. Minority Report

Please contact me if you have any questions or need additional information.

Respectfully submitted,

Sharon Strong

**Executive Director** 

cc: Jim Hudson, Secretary of the Department of Finance and Administration

### OFFICE OF THE ARKANSAS LOTTERY



Post Office Box 3238 Little Rock, Arkansas 72203-3238 Phone: (501) 683-2000 Fax: (501) 683-1878

http://myarkansaslottery.com

February 10, 2025

The Honorable Ben Gilmore, ALC Co-Chair The Honorable Les D. Eaves, ALC Co-Chair Lottery Oversight Subcommittee One Capitol Mall, Room R-501 Little Rock, AR 72201

RE: Monthly Disclosure Report

Dear Senator Gilmore and Representative Eaves:

On behalf of the Arkansas Department of Finance and Administration and the Office of the Arkansas Lottery, pursuant to A.C.A. § 23-115-206 and 23-115-302, please accept the attached disclosure reports for the month of January 2025. The report contains the following:

- 1. Net Position
- 2. Revenues and Expenses
- 3. Lottery Scholarship Trust Account
- 4. Unclaimed Prizes Report
- 5. Retailer Losses
- 6. Debt Set-Off/Taxes Withheld
- 7. Lottery Sales by County
- 8. Total Number of Retailers
- 9. Arkansas Department of Higher Education (ADHE)
- 10. Instant Ticket Games Releases
- 11. Contracts
- 12. Internal Auditor Reports
- 13. Minority Report

Please contact me if you have any questions or need additional information.

Respectfully submitted,

Sharon Strong

**Executive Director** 

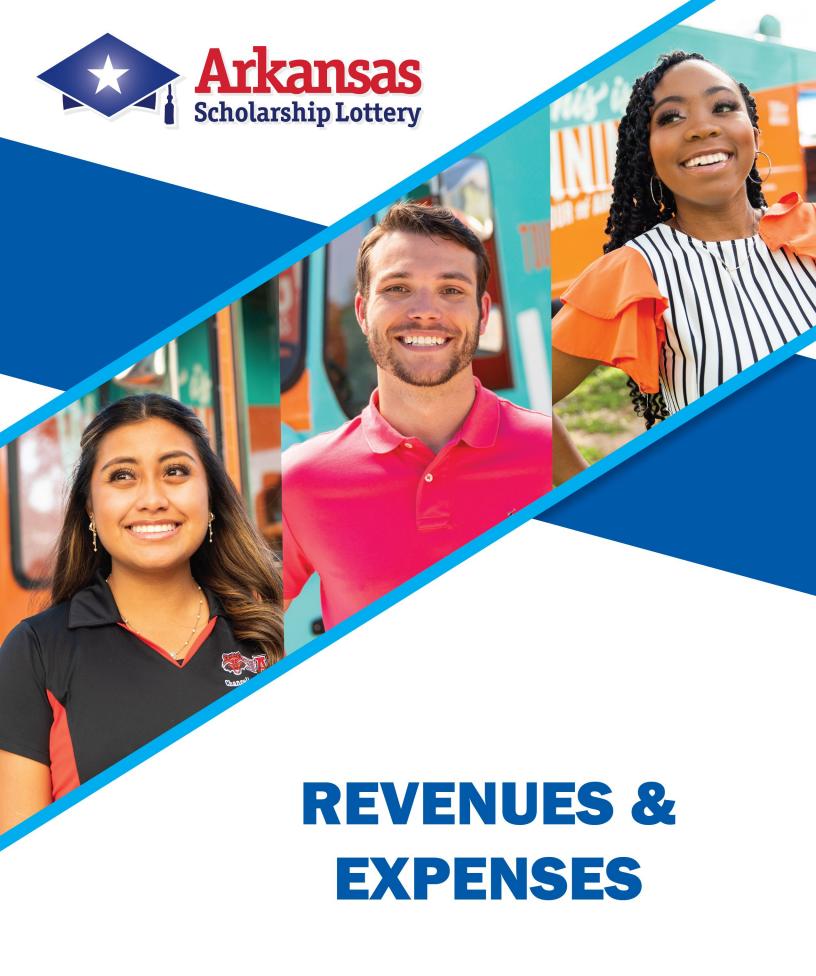
cc: Jim Hudson, Secretary of the Department of Finance and Administration



#### Arkansas Department of Finance and Administration Office of the Arkansas Lottery Statement of Net Position January 31, 2025

#### **ASSETS**

ASSETS	
Current assets:	
Cash and cash equivalents	\$ 12,277,946.74
Restricted assets:	
Cash and cash equivalents	340,564,319.62
Accounts receivable	14,457,645.29
Prepaid items	102,749.98
Total current assets	367,402,661.63
Non-current assets:	
Restricted assets:	
Cash and cash equivalents	20,582,723.80
Deposits with Multi-State Lottery Association	1,909,878.17
Net Capital assets	556,091.31
Total non-current assets	23,048,693.28
Total assets	200 454 254 04
Total assets	390,451,354.91
Deferred outflows of resources:	
Related to pension	1,876,812.00
Related to OPEB	431,695.74
Total deferred outflows of resources	2,308,507.74
Total assets and deferred outflows of resources	\$ 392,759,862.65
LIADULTIEO	
LIABILITIES  Command liabilities	
Current liabilities:	
Accounts payable	\$ 513,219.05
Prizes payable	29,193,946.82
Accrued and other liabilities	4,682,794.40
Due to other funds of the State	427,223.60
Due to Lottery Scholarship Trust Account	332,344,178.09
Lease Obligation	276,514.60
Compensated absences	423,551.15
Other post employment benefits liability	101,349.28
Unearned revenue	319,060.09
Total current liabilities	368,281,837.08
Long-Term liabilities:	
Other post employment benefits liability	2,231,119.69
Total pension liability	5,324,162.00
Lease Obligation Total long term liabilities	175,830.76
Total long-term liabilities	7,731,112.45
Total liabilities	376,012,949.53
Total napinues	370,012,949.33
Deferred inflows of resources:	
Related to pension	130 020 00
Related to OPEB	139,020.00
	1,116,627.94
Total deferred inflows of resources	1,255,647.94
Total liabilities and deferred inflows of resources	377,268,597.47
Total liabilities and deferred liftiows of resources	377,200,337.47
NET POSITION	
Net position:	
Net investment in capital assets	103,745.95
Restricted for:	
Scholarship shortfall reserve	20,000,000.00
Retailer bond reserve	582,431.84
Deposits with Multi-State Lottery Association	1,909,878.17
Unclaimed prizes reserve Unrestricted (deficit)	8,220,141.53
oniconicia (uciloi)	(15,324,932.31)
Total net position	15,491,265.18
	. 5, 15 1,200.10
Total liabilities, deferred inflows of resources and net position	\$ 392,759,862.65



## Arkansas Department of Finance and Administration Office of the Arkansas Lottery Statement of Revenues, Expenses and Change in Net Position For the Seven Months Ended January 31, 2025

One wating wavenues	Current month	Year to date
Operating revenues: Instant ticket sales	\$ 36,862,296.00	\$ 275,520,657.00
Online ticket sales	8,999,975.00	69,773,093.50
Retailer application, fidelity, bond and service fees	51,795.47	398,817.04
Other revenue	2.01	6,150.34
Total operating revenues	45,914,068.48	345,698,717.88
Operating expenses:		
Instant game prizes	26,300,771.59	199,519,244.50
Online game prizes	4,885,581.44	37,814,994.88
Retailer commissions	2,562,632.08	19,524,136.57
Gaming contract costs	2,411,431.89	17,183,922.25
Compensation and benefits	442,915.16	3,314,127.56
Marketing, advertising and promotions	485,297.94	3,542,705.80
General and administrative expenses	94,304.21	562,120.04
Services provided by Arkansas Department of Education -		
Division of Higher Education	62,500.00	437,500.00
Services provided by Arkansas Legislative Audit	13,800.00	96,600.00
Amortization - GASB 87 Leases	22,652.65	158,568.52
Depreciation	3,494.58	78,411.16
Total operating expenses	37,285,381.54	282,232,331.28
Operating income (1)	8,628,686.94	63,466,386.60
Non-operating revenue:		
Interest income	1,013,829.53	7,977,024.55
Other income/expense	(609.07)	9,362.65
Income before transfers	9,641,907.40	71,452,773.80
Transfers to:		
Lottery Scholarship Trust Account (2)	(10,156,899.60)	(59,775,865.68)
Change in net position	\$ (514,992.20)	11,676,908.12
Total net position - beginning		3,814,357.06
Total net position - ending		\$ 15,491,265.18

<sup>1)</sup> Includes all GAAP related accounting items including unclaimed prizes.

<sup>2)</sup> Reflects adjustment of sales and prizes expense to a modified cash basis and does not include unclaimed prizes.

### Arkansas Department of Finance and Administration Office of the Arkansas Lottery Statement of Revenues and Expenses Budget Comparisons For the Seven Months Ended January 31, 2025

	CM Actual	%	CM Budget	%	CM Variance	YTD Actual	%	YTD Budget	%	YTD Variance
Operating revenues:										
Instant games	\$ 36,862,296.00	80.29	\$ 38,050,000.00	81.68	\$ (1,187,704.00)	\$ 275,520,657.00	79.70	\$ 268,150,000.00	82.14	\$ 7,370,657.00
Online games	8,999,975.00	19.60	8,485,000.00	18.21	514,975.00	69,773,093.50	20.18	57,895,000.00	17.73	11,878,093.50
Retailer fees	51,795.47	0.11	51,000.00	0.11	795.47	398,817.04	0.12	410,000.00	0.13	(11,182.96)
Other revenue	2.01	0.00	200.00	0.00	(197.99)	6,150.34	0.00	1,100.00	0.00	5,050.34
				0.00%						
Total operating revenues	45,914,068.48	100.00	46,586,200.00	100.00	(672,131.52)	345,698,717.88	100.00	326,456,100.00	100.00	19,242,617.88
				_			_			_
Operating expenses:										
Instant game prizes	26,300,771.59	57.28	27,815,500.00	59.71	(1,514,728.41)	199,519,244.50	57.71	194.928.500.00	59.71	4,590,744.50
Online game prizes	4,885,581.44	10.64	4,606,500.00	9.89	279.081.44	37,814,994.88	10.94	31.519.500.00	9.66	6,295,494.88
Retailer commissions	2,562,632.08	5.58	2,626,000.00	5.64	(63,367.92)	19,524,136.57	5.65	18,421,000.00	5.64	1,103,136.57
Gaming contract costs	2,411,431.89	5.25	2,347,000.00	5.04	64,431.89	17,183,922.25	4.97	16,463,000.00	5.04	720,922.25
Compensation & benefits	442,915.16	0.96	559,000.00	1.20	(116,084.84)	3,314,127.56	0.96	3,771,000.00	1.16	(456,872.44)
Marketing, advertising & promotions	485,297.94	1.06	522,000.00	1.12	(36,702.06)	3,542,705.80	1.02	4,005,000.00	1.23	(462,294.20)
General and administrative expenses	94,304.21	0.21	120,000.00	0.26	(25,695.79)	562,120.04	0.16	849,000.00	0.26	(286,879.96)
Services provided by other agencies	76,300.00	0.17	85,000.00	0.18	(8,700.00)	534,100.00	0.15	592,000.00	0.18	(57,900.00)
Amortization - GASB 87 Leases	22,652.65	0.05	22,650.00	0.05	2.65	158,568.52	0.05	158,550.00	0.05	18.52
Depreciation	3,494.58	0.01	15,850.00	0.03	(12,355.42)	78,411.16	0.02	110,950.00	0.03	(32,538.84)
							_			
Total operating expenses	37,285,381.54	81.21	38,719,500.00	83.11	(1,434,118.46)	282,232,331.28	81.64	270,818,500.00	82.96	11,413,831.28
Operating income	8,628,686.94	18.79	7,866,700.00	16.89	761,986.94	63,466,386.60	18.36	55,637,600.00	17.04	7,828,786.60
	-,,		,,		,,,,,,,,,,,,,,,,,,,,,,,,,,,,,,,,,,,,,,,	, ,		,,,,,,,,,,,,,,,,,,,,,,,,,,,,,,,,,,,,,,,		,,
Non-operating revenue:										
Interest income	1,013,829.53	2.21	825,000.00	1.77	188,829.53	7,977,024.55	2.31	6,050,000.00	1.85	1,927,024.55
Interest expense	(609.07)	(0.00)	(1,000.00)	(0.00)	390.93	9,362.65	0.00	(7,000.00)	(0.00)	16,362.65
Income before transfers	\$ 9,641,907.40	21.00	\$ 8,690,700.00	18.66	\$ 951,207.40	\$ 71,452,773.80	20.67	\$ 61,680,600.00	18.89	\$ 9,772,173.80

### Arkansas Department of Finance and Administration

### Office of the Arkansas Lottery

#### Statement of Revenues and Expenses - GAAP

For the Seven Months Ended January 31, 2025 Compared to January 31, 2024

	Current Month	% Sales	Current Month January 31, 2024	% Sales	Variance	J	Year to Date	% Sales	Year to Date January 31, 2024	% Sales	Variance
Operating revenues:	• /		• •				• .		• /		
Instant ticket sales	\$ 36,862,296.00	80.3% \$	38,172,582.00	81.6%	\$ (1,310,286.00)	\$	275,520,657.00	79.7% \$	274,824,652.00	77.1%	\$ 696,005.00
Online ticket sales	8,999,975.00	19.6%	8,550,574.50	18.3%	449,400.50		69,773,093.50	20.2%	81,226,768.50	22.8%	(11,453,675.00)
Retailer fees	51,795.47	0.1%	50,186.56	0.1%	1,608.91		398,817.04	0.1%	404,138.42	0.1%	(5,321.38)
Other revenue	 2.01	0.0%	0.00	0.0%	2.01		6,150.34	0.0%	(1,522.76)	0.0%	7,673.10
Total operating revenues	 45,914,068.48	100.0%	46,773,343.06	100.0%	(859,274.58)		345,698,717.88	100.0%	356,454,036.16	100.0% _	(10,755,318.28)
Operating expenses:											
Instant game prizes	26,300,771.59	57.3%	27,246,573.89	58.3%	(945,802.30)		199,519,244.50	57.7%	199,662,217.30	56.0%	(142,972.80)
Online game prizes	4,885,581.44	10.6%	4,522,065.49	9.7%	363,515.95		37,814,994.88	10.9%	43,013,878.69	12.1%	(5,198,883.81)
Retailer commissions	2,562,632.08	5.6%	2,601,925.71	5.6%	(39,293.63)		19,524,136.57	5.6%	20,060,831.02	5.6%	(536,694.45)
Gaming contract costs	2,411,431.89	5.3%	2,415,264.21	5.2%	(3,832.32)		17,183,922.25	5.0%	17,449,781.48	4.9%	(265,859.23)
Compensation and benefits	442,915.16	1.0%	516,076.06	1.1%	(73,160.90)		3,314,127.56	1.0%	3,406,118.40	1.0%	(91,990.84)
Marketing, advertising and promotions	485,297.94	1.1%	473,280.16	1.0%	12,017.78		3,542,705.80	1.0%	3,632,883.22	1.0%	(90,177.42)
General and administrative expenses	94,304.21	0.2%	91,185.88	0.2%	3,118.33		562,120.04	0.2%	639,221.50	0.2%	(77,101.46)
Services provided by ADE - Division of Higher Education	62,500.00	0.1%	100,000.00	0.2%	(37,500.00)		437,500.00	0.1%	700,000.00	0.2%	(262,500.00)
Services provided by Legislative Audit Agency	13,800.00	0.0%	13,400.00	0.0%	400.00		96,600.00	0.0%	93,800.00	0.0%	2,800.00
Amortization - GASB 87 Leases	22,652.65	0.0%	22,652.65	0.0%	-		158,568.52	0.0%	158,568.54	0.0%	(0.02)
Depreciation	3,494.58	0.0%	33,807.15	0.1%	(30,312.57)		78,411.16	0.0%	241,493.21	0.1%	(163,082.05)
				0.0%							
Total operating expenses	 37,285,381.54	81.2%	38,036,231.20	81.3%	(750,849.66)		282,232,331.28	81.6%	289,058,793.36	81.1%	(6,826,462.08)
Operating income	8,628,686.94	18.8%	8,737,111.86	18.7%	(108,424.92)		63,466,386.60	18.4%	67,395,242.80	18.9%	(3,928,856.20)
Nonoperating revenue:											
Interest income	1,013,829.53	2.2%	1,201,758.50	2.6%	(187,928.97)		7,977,024.55	2.3%	5,771,980.64	1.6%	2,205,043.91
Other Non Operating Income	 (609.07)	-0.1%	(895.47)	-0.2% _	286.40		9,362.65	0.3%	(7,240.22)	-0.2% _	16,602.87
Income before transfers	\$ 9,641,907.40	21.0% _\$	9,937,974.89	21.2%	\$ (296,067.49)	\$	71,452,773.80	20.7%	73,159,983.22	20.5%	\$ (1,707,209.42)
Net Proceeds (1)	\$ 10,156,899.60	_\$	10,731,349.14	<u>.:</u>	\$ (574,449.54)	\$	59,775,865.68	_9	68,609,418.65	<u>:</u>	\$ (8,833,552.97)

#### Arkansas Department of Finance and Administration Office of the Arkansas Lottery

#### Net Proceeds Computation to Transfer to Lottery Scholarship Trust **Modified Cash Basis**

For the Seven Months Ended January 31, 2025

		Year to date		
Operating revenues:	•	074 004 407 00		
Instant ticket (Settlements)	\$	274,804,127.00		
Online ticket sales		69,773,093.50 398,817.04		
Retailer application, fidelity and service fees Other revenue		6,150.34		
Other revenue		0,100.04	_	
Total operating revenues		344,982,187.88	<u>-</u>	
Operating expenses:				
Instant game prizes (Settlements)		203,297,338.00		
Online game prizes		37,814,994.88		
Retailer commissions		19,524,136.57		
Gaming contract costs		17,183,922.25		
Compensation and benefits  Marketing, advertising and promotions		3,314,127.56		
Marketing, advertising and promotions General and administrative expenses		3,542,705.80 562,120.04		
Services provided by Arkansas Department of Education -		302,120.04		
Division of Higher Education		437,500.00	1	
Services provided by Legislative Audit Agency		96,600.00		
Amortization - GASB 87 Leases		158,568.52		
Current year capital asset cost		35,186.54		
Total operating expenses		285,967,200.16	-	
rotal operating expenses		203,907,200.10	'	
Change in net proceeds from operations		59,014,987.72	!	
Non-operating revenue:				
Interest income		7,977,024.55	i	
Other non-operating income		9,362.65	i	
EDUCATION TRUST FUNDING-Current Year		(49,618,966.08)	)	
Less Act 1180 Unclaimed Prizes		(7,220,141.53)	)	
Less current year Bond Reserve Fees		(82,431.84)	restricted reserves	
Add Bond Funds in excess of \$500,000			see 23-115-603(a)(5)	)
Add back Write Off Retailer Bad Debt				
Less current year MUSL Reserves		77,064.13	see 23-115-103(17)	and (19)(A)&(B)
Add OPEB expense in Comp and Benefits		0.00	<u></u>	
NET PROCEEDS EARNED-Current Month	\$	10,156,899.60	1	
-Year to Date	\$	59,775,865.68	=	
		Transfer	Interest	Total
Lottery Scholarship Trust Account	\$	309,613,710.23	\$ 22,730,467.86	\$ 332,344,178.09
January 2024 funding 2/15/24	\$	9,688,101.19		
Transfer to ADHE for FY 2024 Academic Scholarship Funding 2/28/23	\$	(30,000,000.00)		\$ (30,000,000.00)
February 2024 funding 3/15/24	\$	6,092,946.95		
Transfer to ADHE for FY 2024 Concurrent Scholarship Funding 3/15/24	\$	(2,500,000.00)		\$ (2,500,000.00)
March 2024 funding 4/15/24	\$	11,472,242.22		
April 2024 funding 5/15/24  May 2024 funding 6/15/24	\$ \$	10,739,878.17 8,566,636.78	\$ 997,871.23 \$ 1,010,742.05	
May 2024 funding 6/15/24 June 2024 funding 7/15/24	\$ \$	18,930,681.29		
Transfer to ADHE for FY 2025 Concurrent Scholarship Funding 7/26/24	\$ \$	(4,000,000.00)		\$ (4,000,000.00)
Transfer to ADHE for FY 2025 Workforce Scholarship Funding 7/26/24	\$	(1,000,000.00)		\$ (1,000,000.00)
July 2024 funding 8/15/24	\$	7,206,608.40		
Aug 14, 2024 ADHE Refund of FY 24 unused Scholarship Money	\$	4,753,294.29	. , .,	\$ 4,753,294.29
A	•	0 440 004 04	¢ 4 400 047 07	¢ 0.040.000.70

August 2024 funding 9/15/24

September 2024 funding 10/15/24

October 2024 funding 11/15/24

November 2024 funding 12/15/24

December 2024 Funding 1/15/25

January 2024 funding 2/15/24

June 24 adjustment to funding 11/15/24

Transfer to ADHE for FY 2025 Academic Scholarship Funding 10/10/24

Transfer to ADHE for FY 2025 Academic Scholarship Funding 11/14/24

\$

\$

\$

\$

\$

\$

\$

(30,000,000.00)

(10,000,000.00)

224,770.00

5,330,304.17 \$

8,074,413.62 \$

9,140,823.76 \$

9,278,155.26 \$

8,142,984.91 \$

5,543,212.40 \$

9,246,902.78

6,666,034.20

224,770.00

6,328,971.97

8,935,376.44

(10,000,000.00)

10,059,490.69

10,156,899.60

(30,000,000.00)

1,103,917.87

1,122,821.80

998,667.80 \$

860,962.82 \$

918,666.93

878,744.34

\$

\$

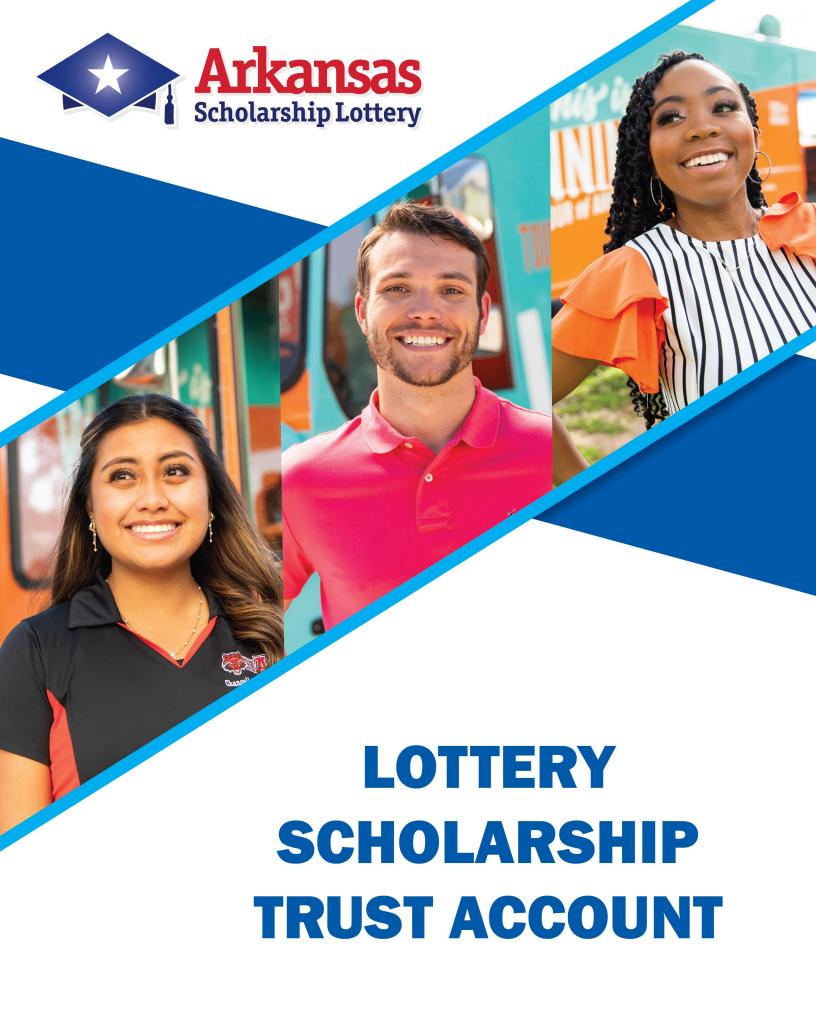
\$

\$

\$

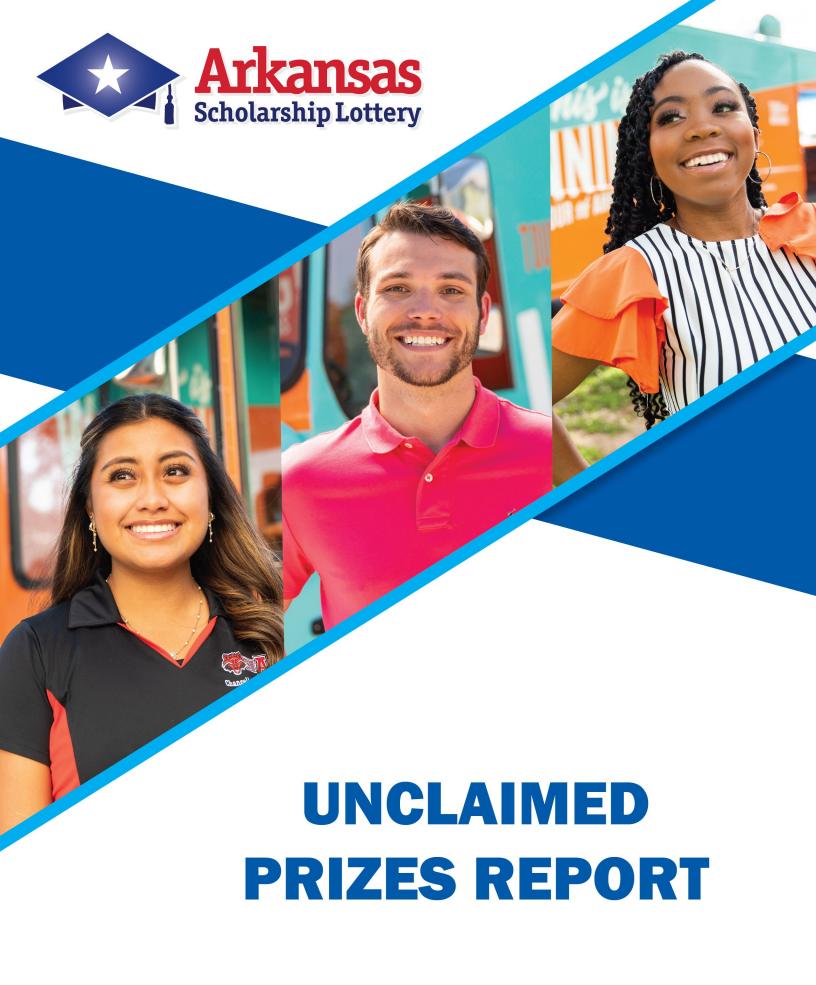
### Arkansas Department of Finance and Administration Office of the Arkansas Lottery Net Proceeds Analysis

Month	2025 Net Proceeds	2025 Unclaimed Prizes	Total Net Proceeds	2025 Budget	Over/Under Budget	Cumulative Balance
July, 2024	\$ 8,382,190.00	\$ 121,702.00	\$ 8,503,892.00	\$ 8,991,600.00	\$ (487,708.00)	\$ (487,708.00)
August	9,246,902.78	1,410,361.00	10,657,263.78	9,223,700.00	1,433,563.78	945,855.78
September	6,666,034.20	2,581,571.87	9,247,606.07	8,358,600.00	889,006.07	1,834,861.85
October	6,328,971.97	1,513,803.01	7,842,774.98	8,775,600.00	(932,825.02)	902,036.83
November	8,935,376.44	175,571.00	9,110,947.44	8,488,700.00	622,247.44	1,524,284.27
December	10,059,490.69	119,916.00	10,179,406.69	9,151,700.00	1,027,706.69	2,551,990.96
January, 2025	10,156,899.60	1,297,216.65	11,454,116.25	8,690,700.00	2,763,416.25	5,315,407.21
February			-		-	
March			-		-	
April			-		-	
Мау			-		-	
June					-	
Sub Total	\$ 59,775,865.68	\$ 7,220,141.53	\$ 66,996,007.21	\$ 61,680,600.00		
Reserve GPW						
Total	\$ 59,775,865.68	\$ 7,220,141.53	\$ 66,996,007.21	\$ 61,680,600.00		\$ 5,315,407.21



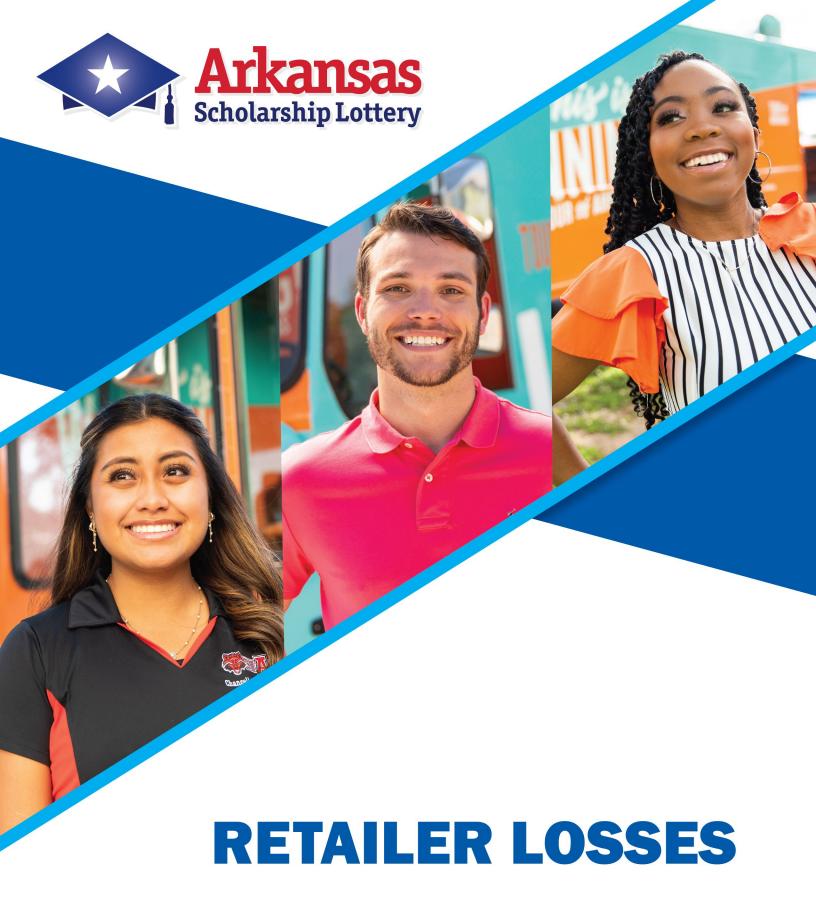
### Arkansas Department of Finance and Administration Office of the Arkansas Lottery Lottery Scholarship Trust Account

			Fiscal Year June 30,2024	<b>Fiscal Year June 30,2025</b> (YTD Jan 31, 2025)
Beginning Balance			\$ 249,160,965	\$ 317,568,312
Net Proceeds			129,404,053	59,775,866 (1)
Transfers to ADHE:  Academic Challenge Scholarships - Fall	<b>FY24</b> 9/28/23	<b>FY25</b> 10/10/24	(30,000,000)	(30,000,000)
- Fall Add'l		11/24/24	(,,	(10,000,000)
Academic Challenge Scholarships - Spring	2/28/24		(30,000,000)	
Concurrent Challenge Scholarships	7/14/23	7/26/24	(2,500,000)	(4,000,000)
Concurrent Challenge Scholarships	3/15/24		(2,500,000)	
Workforce Scholarships	9/28/23	7/26/24	 (750,000)	(1,000,000)
			 (65,750,000)	(45,000,000)
Refund of Unused Scholarship Proceeds Reques	sted: FY24 8/14/2024	FY25	4,753,294	
Ending Balance			\$ 317,568,312	\$ 332,344,178



# Arkansas Department of Finance and Administration Office of the Arkansas Lottery Unclaimed Prizes January 31, 2025

		Year
	Monthly	to Date
Reserve Balance July 1, 2024		\$1,000,000.00
1. Unclaimed lottery prize money:	\$1,297,216.65	7,220,141.53
2. Expenditures from unclaimed lottery prize money:		
3. Reserved for future prizes, promotions or reserves:	1,297,216.65	7,220,141.53
4. Less Deposits to net lottery proceeds from unclaime Lottery prize money:	d	
Reserve Balance January 31, 2025		\$8,220,141.53

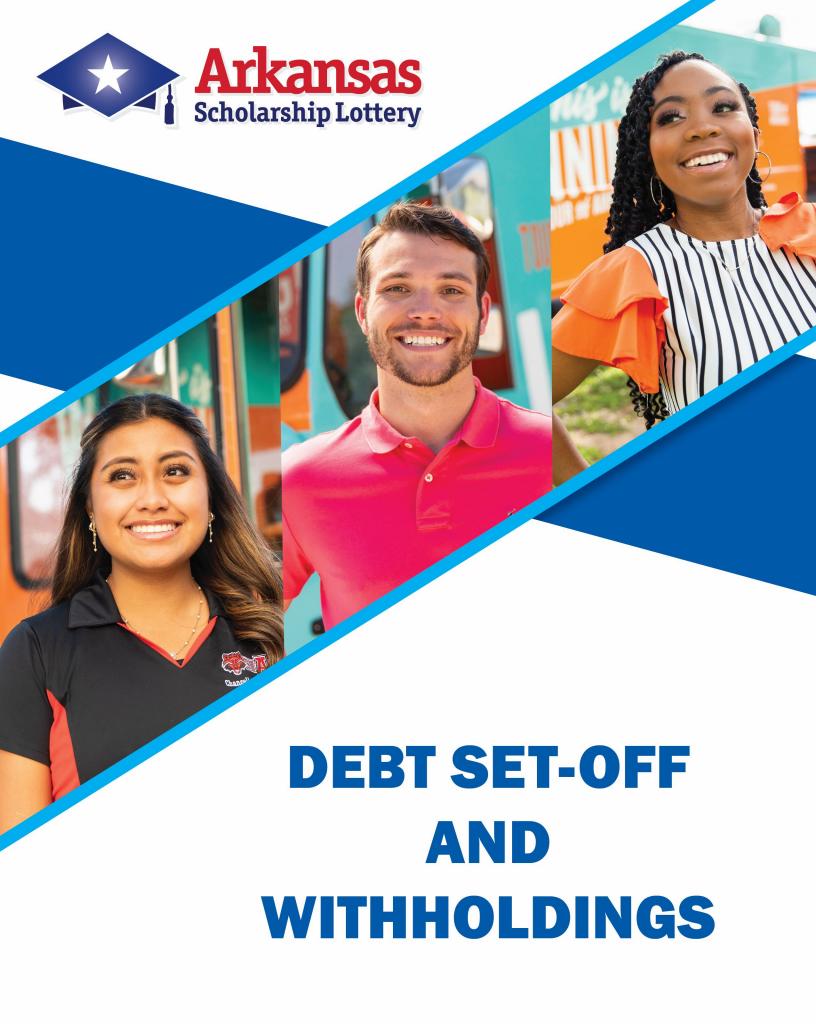




### RETAILER LOSSES (January 2025)

Retailer	Loss
None	\$0.00
Total Retailers = $2,041$ (a/o $01/31/2025$ )	Total Loss = \$0.00







# Department of Finance & Administration Office of the Arkansas Lottery Debt Set-off/Collections And Retailer Losses (January 2025)

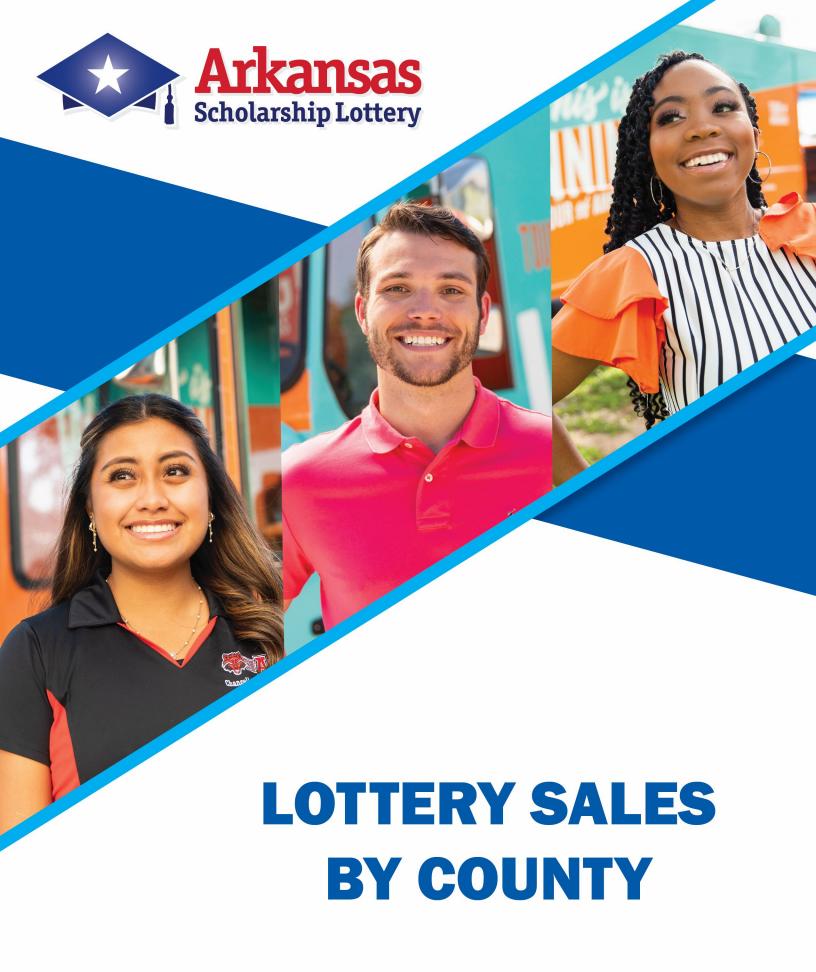
Arkansas Debt Set-Off	Jan-25		Tot	al Since Inception
Department of Finance and Administration	\$	4,600	\$	1,934,946
Office of Child Support Enforcement	\$	3,587	\$	768,889
Total Debt Set-Off	\$	8,188	\$	2,703,835

Income Taxes Withheld	Jan-25		Total Since Inception			
Federal	\$	497,454	\$	144,790,624		
State	\$	80,826	\$	38,063,090		
Total Income Taxes Withheld	\$	578,280	\$	182,853,714		

As of 01/31/2025

Retailer losses \$0







### ARKANSAS DEPARTMENT OF FINANCE AND ADMINISTRATION OFFICE OF THE ARKANSAS LOTTERY RETAIL SALES BY COUNTY





### January 1 through January 31, 2025

					y I through Jan	uu. , 0=, =0=0				
COUNTY	CASH 3	CASH 4	FAST PLAY	INSTANT	LOTTO	LUCKY FOR	MEGA	NATURAL STATE	POWERBALL	TOTAL
				SETTLEMENTS		LIFE	MILLIONS	STATE		
ARKANSAS	\$23,261.00	\$11,680.50	\$16,610.00	\$433,117.00	\$6,352.00	\$3,368.00	\$7,328.00	\$3,337.00	\$12,192.00	\$517,245.50
ASHLEY	\$15,424.50	\$18,879.50	\$6,382.00	\$223,587.00	\$3,056.00	\$2,468.00	\$4,249.00	\$1,652.00	\$9,006.00	\$284,704.00
BAXTER	\$2,777.00	\$1,444.50	\$24,733.00	\$512,660.00	\$14,224.00	\$10,370.00	\$17,082.00	\$11,085.00	\$28,685.00	\$623,060.50
BENTON	\$7,502.00	\$3,697.50	\$29,075.00	\$1,838,950.00	\$65,398.00	\$24,438.00	\$71,340.00	\$30,231.00	\$131,133.00	
BOONE	\$348.00	\$760.50	\$21,270.00	\$404,028.00	\$6,312.00	\$3,234.00	\$10,859.00	\$5,154.00	\$18,924.00	\$470,889.50
BRADLEY	\$2,367.50	\$2,166.00	\$2,119.00	\$181,164.00	\$1,992.00	\$900.00	\$2,392.00	\$1,107.00	\$4,303.00	\$198,510.50
CALHOUN	\$2,514.00	\$664.00	\$2,688.00	\$66,822.00	\$1,002.00	\$1,058.00	\$789.00	\$635.00	\$1,564.00	\$77,736.00
CARROLL	\$1,810.00	\$134.00	\$19,606.00	\$286,574.00	\$5,314.00	\$2,198.00	\$6,699.00	\$4,002.00	\$12,942.00	\$339,279.00
CHICOT	\$5,894.50	\$2,139.50	\$5,872.00	\$168,715.00	\$4,672.00	\$2,646.00	\$5,678.00	\$2,853.00	\$10,340.00	\$208,810.00
CLARK	\$4,372.50	\$2,180.00	\$14,278.00	\$377,492.00	\$6,462.00	\$2,338.00	\$6,019.00	\$3,986.00	\$10,551.00	\$427,678.50
CLAY	\$934.50	\$26.00	\$3,958.00	\$132,339.00	\$2,090.00	\$856.00	\$2,272.00	\$1,562.00	\$4,338.00	\$148,375.50
CLEBURNE	\$1,703.00	\$1,376.50	\$24,269.00	\$285,019.00	\$12,300.00	\$4,806.00	\$10,270.00	\$8,491.00	\$17,698.00	\$365,932.50
CLEVELAND	\$935.50	\$225.00	\$679.00	\$45,836.00	\$1,086.00	\$1,042.00	\$930.00	\$511.00	\$1,958.00	\$53,202.50
COLUMBIA	\$13,970.00	\$6,996.50	\$12,415.00	\$380,660.00	\$4,778.00	\$3,154.00	\$5,147.00	\$3,727.00	\$9,447.00	\$440,294.50
CONWAY	\$12,428.00	\$2,527.00	\$14,379.00	\$479,072.00	\$14,652.00	\$4,788.00	\$9,264.00	\$7,592.00	\$15,424.00	\$560,126.00
CRAIGHEAD	\$35,212.50	\$14,257.00	\$62,059.00	\$1,751,285.00	\$32,632.00	\$13,614.00	\$29,849.00	\$17,204.00	\$52,354.00	\$2,008,466.50
CRAWFORD	\$2,086.00	\$1,263.50	\$18,374.00	\$431,509.00	\$15,926.00	\$5,756.00	\$14,963.00	\$9,195.00	\$27,409.00	\$526,481.50
CRITTENDEN	\$63,726.00	\$27,179.00	\$38,759.00	\$791,841.00	\$9,548.00	\$8,692.00	\$22,528.00	\$11,951.00	\$39,881.00	\$1,014,105.00
CROSS	\$4,742.50	\$3,547.50	\$6,535.00	\$335,273.00	\$3,598.00	\$1,362.00	\$3,461.00	\$2,385.00	\$7,980.00	\$368,884.00
DALLAS	\$2,762.50	\$1,595.50	\$3,769.00	\$175,935.00	\$3,364.00	\$586.00	\$2,318.00	\$1,146.00	\$4,163.00	\$195,639.00
DESHA	\$4,663.50	\$3,852.00	\$7,061.00	\$260,776.00	\$2,882.00	\$1,358.00	\$4,420.00	\$2,611.00	\$7,998.00	\$295,621.50
DREW	\$3,824.00	\$2,812.50	\$8,536.00	\$371,011.00	\$5,352.00	\$3,002.00	\$6,644.00	\$3,272.00	\$11,473.00	\$415,926.50
FAULKNER	\$12,961.00	\$7,057.50	\$59,998.00	\$1,513,127.00	\$44,594.00	\$16,182.00	\$34,646.00	\$25,364.00	\$60,703.00	
FRANKLIN	\$619.00	\$22.50	\$7,166.00	\$201,783.00	\$6,394.00	\$1,426.00	\$5,753.00	\$3,058.00	\$10,068.00	\$236,289.50
FULTON	\$503.00	\$536.00	\$6,289.00	\$65,430.00	\$988.00	\$1,154.00	\$1,758.00	\$875.00	\$3,142.00	\$80,675.00
GARLAND	\$9,049.50	\$4,789.00	\$42,206.00	\$1,188,634.00	\$45,544.00	\$16,482.00	\$42,200.00	\$45,077.00	\$70,928.00	
GRANT	\$2,676.00	\$2,330.00	\$6,714.00	\$226,203.00	\$7,140.00	\$2,644.00	\$4,591.00	\$4,307.00	\$9,306.00	\$265,911.00
GREENE	\$846.00	\$374.50	\$28,772.00	\$782,575.00	\$11,412.00	\$4,126.00	\$11,987.00	\$6,605.00	\$22,140.00	\$868,837.50
HEMPSTEAD	\$71,236.50	\$29,125.00	\$10,251.00	\$409,954.00	\$4,184.00	\$4,082.00	\$5,720.00	\$2,636.00	\$10,181.00	\$547,369.50
HOT SPRING	\$3,790.50	\$913.00	\$13,738.00	\$356,027.00	\$10,322.00	\$4,260.00	\$8,338.00	\$5,152.00	\$14,268.00	\$416,808.50
HOWARD	\$53,270.00	\$13,932.50	\$6,138.00	\$228,962.00	\$2,634.00	\$3,054.00	\$4,026.00	\$1,703.00	\$6,795.00	\$320,514.50
INDEPENDENCE	\$2,117.00	\$814.50	\$45,220.00	\$645,994.00	\$8,794.00	\$3,990.00	\$11,547.00	\$5,634.00	\$19,561.00	\$743,671.50
IZARD	\$20.50	\$11.50	\$6,652.00	\$69,346.00	\$2,176.00	\$618.00	\$2,251.00	\$1,272.00	\$3,750.00	\$86,097.00
JACKSON	\$22,230.50	\$13,626.50	\$16,426.00	\$344,798.00	\$4,718.00	\$1,752.00	\$4,469.00	\$3,570.00	\$8,028.00	\$419,618.00
JEFFERSON	\$44,534.50	\$44,742.50	\$54,919.00	\$1,357,938.00	\$31,286.00	\$19,992.00	\$28,652.00	\$23,957.00	\$49,225.00	
										\$320,130.50
									. ,	\$123,959.00
										\$95,563.50
									. ,	\$94,538.00
										\$168,634.50
										\$325,887.50
JEFFERSON JOHNSON LAFAYETTE LAWRENCE LEE LINCOLN LITTLE RIVER LOGAN	\$44,534.50 \$798.50 \$9,967.00 \$445.50 \$3,398.50 \$368.00 \$5,062.00 \$649.50	\$44,742.50 \$650.00 \$4,518.00 \$212.00 \$9,111.00 \$448.00 \$3,228.50 \$8.00	\$54,919.00 \$4,783.00 \$3,979.00 \$14,618.00 \$3,935.00 \$1,756.00 \$3,396.00 \$22,544.00	\$1,357,938.00 \$282,148.00 \$98,100.00 \$259,303.00 \$72,432.00 \$80,233.00 \$145,612.00 \$275,635.00	\$31,286.00 \$6,340.00 \$750.00 \$3,326.00 \$722.00 \$2,488.00 \$1,206.00 \$6,854.00	\$19,992.00 \$2,462.00 \$846.00 \$1,796.00 \$1,054.00 \$1,726.00 \$948.00 \$1,714.00	\$28,652.00 \$7,021.00 \$1,915.00 \$4,095.00 \$1,669.00 \$2,220.00 \$2,727.00 \$5,087.00	\$23,957.00 \$4,036.00 \$527.00 \$3,986.00 \$413.00 \$1,516.00 \$1,196.00 \$3,416.00	\$49,225.00 \$11,892.00 \$3,357.00 \$7,844.00 \$2,829.00 \$3,783.00 \$5,259.00 \$9,980.00	



### ARKANSAS DEPARTMENT OF FINANCE AND ADMINISTRATION OFFICE OF THE ARKANSAS LOTTERY RETAIL SALES BY COUNTY

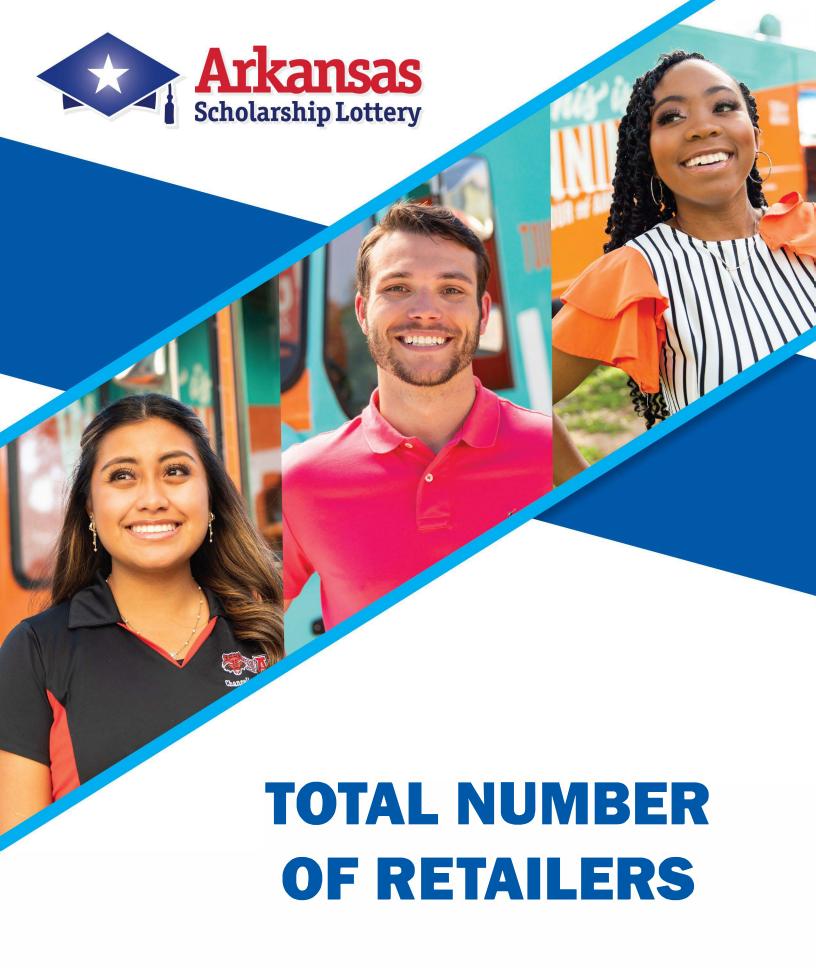




### January 1 through January 31, 2025

COUNTY	CASH 3	CASH 4	FAST PLAY	INSTANT	LOTTO	LUCKY FOR	MEGA	NATURAL STATE	POWERBALL	TOTAL
COCILIT	0,13113	C/1311 4	17.511.27.1	SETTLEMENTS	201.0	LIFE	MILLIONS	STATE	1 0 11 2 11 2 1 2 2	101712
LONOKE	\$13,786.50	\$10,946.00	\$44,027.00	\$1,144,472.00	\$34,294.00	\$9,952.00	\$26,352.00	\$20,219.00	\$44,863.00	\$1,348,911.50
MADISON	\$44.00	\$26.00	\$3,208.00	\$101,328.00	\$3,794.00	\$1,420.00	\$4,018.00	\$1,629.00	\$6.171.00	\$121,638.00
MARION	\$1,933.00	\$2.461.00	\$13,444.00	\$199,532.00	\$4,306.00	\$2,428.00	\$5,436.00	\$4,694.00	\$9,699.00	\$243,933.00
MILLER	\$33,001.50	\$16,772.00	\$16,370.00	\$569,200.00	\$8,182.00	\$8,468.00	\$11,141.00	\$7,810.00	\$17,336.00	\$688,280.50
MISSISSIPPI	\$62,594.00	\$29,036.00	\$14,202.00	\$764,330.00	\$6,866.00	\$4,642.00	\$13,403.00	\$5,176.00	\$23,270.00	\$923,519.00
MONROE	\$14,900.00	\$9,584.00	\$10,986.00	\$164,902.00	\$3,036.00	\$1,380.00	\$4,391.00	\$1,903.00	\$6,797.00	\$217,879.00
MONTGOMERY	\$20.00	\$0.00	\$3,658.00	\$34,348.00	\$1,362.00	\$470.00	\$1,629.00	\$914.00	\$2,550.00	\$44,951.00
NEVADA	\$3,187.00	\$2,806.50	\$1,813.00	\$172,316.00	\$1,462.00	\$958.00	\$2,388.00	\$1,124.00	\$3,654.00	\$189,708.50
NEWTON	\$91.00	\$154.00	\$4,778.00	\$55,118.00	\$1,462.00	\$492.00	\$1,592.00	\$833.00	\$2,723.00	\$67,243.00
OUACHITA	\$16,338.00	\$10,813.50	\$22,426.00	\$705,638.00	\$10,316.00	\$4,146.00	\$7,831.00	\$5,458.00	\$13,176.00	\$796,142.50
PERRY	\$537.00		\$3,717.00	\$108,048.00	\$3,554.00	\$1,184.00	\$3,005.00	\$2,214.00	\$4,910.00	\$127,853.50
PHILLIPS	\$20,591.00	\$7,809.50	\$6,772.00	\$159,780.00	\$2,016.00	\$2,348.00	\$5,616.00	\$3,840.00	\$10,068.00	\$218,840.50
PIKE	\$149.00	\$130.50	\$6,345.00	\$119,427.00	\$4,992.00	\$1,350.00	\$3,252.00	\$2,945.00	\$5,292.00	\$143,882.50
POINSETT	\$4,661.00	\$1,360.00	\$22,093.00	\$451,442.00	\$5,180.00	\$1,720.00	\$5,844.00	\$2,944.00	\$10,091.00	\$505,335.00
POLK	\$1,680.00	\$445.00	\$19,297.00	\$189,722.00	\$4,262.00	\$2,112.00	\$6,398.00	\$4,619.00	\$11,197.00	\$239,732.00
POPE	\$4,313.50	\$1,420.00	\$39,007.00	\$929,529.00	\$21,992.00	\$7,438.00	\$21,501.00	\$13,605.00	\$39,456.00	\$1,078,261.50
PRAIRIE	\$1,419.00	\$1,007.00	\$3,902.00	\$113,071.00	\$2,200.00	\$906.00	\$2,191.00	\$927.00	\$3,879.00	\$129,502.00
PULASKI	\$203,589.00	\$144,154.50	\$305,873.00	\$6,841,226.00	\$389,142.00	\$293,684.00	\$354,954.00	\$296,871.00	\$665,909.00	\$9,495,402.50
RANDOLPH	\$1,138.50	\$60.50	\$8,024.00	\$206,636.00	\$4,866.00	\$2,060.00	\$5,449.00	\$2,701.00	\$8,756.00	\$239,691.00
SAINT FRANCIS	\$27,649.50	\$11,608.00	\$9,425.00	\$314,656.00	\$3,452.00	\$2,658.00	\$6,407.00	\$3,372.00	\$12,838.00	\$392,065.50
SALINE	\$26,621.00	\$9,346.00	\$63,326.00	\$1,348,227.00	\$49,380.00	\$17,550.00	\$34,288.00	\$26,220.00	\$60,179.00	\$1,635,137.00
SCOTT	\$104.00	\$49.00	\$962.00	\$126,608.00	\$2,058.00	\$464.00	\$3,035.00	\$1,249.00	\$5,324.00	\$139,853.00
SEARCY	\$60.50	\$81.50	\$2,623.00	\$70,327.00	\$2,342.00	\$346.00	\$2,170.00	\$900.00	\$3,651.00	\$82,501.00
SEBASTIAN	\$13,850.50	\$4,780.50	\$31,684.00	\$985,324.00	\$37,798.00	\$19,286.00	\$42,764.00	\$27,233.00	\$80,401.00	\$1,243,121.00
SEVIER	\$6,827.50	\$220.50	\$1,379.00	\$198,175.00	\$2,786.00	\$920.00	\$3,782.00	\$2,481.00	\$6,668.00	\$223,239.00
SHARP	\$1,721.50	\$501.50	\$21,210.00	\$392,999.00	\$7,954.00	\$3,756.00	\$9,185.00	\$7,576.00	\$15,946.00	\$460,849.00
STONE	\$2,151.00	\$168.00	\$3,094.00	\$78,099.00	\$4,774.00	\$1,160.00	\$3,055.00	\$2,788.00	\$5,535.00	\$100,824.00
UNION	\$89,166.50	\$45,084.00	\$28,729.00	\$808,043.00	\$9,704.00	\$6,320.00	\$12,346.00	\$7,448.00	\$21,743.00	\$1,028,583.50
VAN BUREN	\$1,343.50	\$904.00	\$11,331.00	\$226,448.00	\$7,214.00	\$1,880.00	\$6,311.00	\$4,783.00	\$10,327.00	\$270,541.50
WASHINGTON	\$28,534.50	\$11,098.50	\$45,097.00	\$1,863,573.00	\$59,944.00	\$26,280.00	\$63,657.00	\$30,261.00	\$115,404.00	\$2,243,849.00
WHITE	\$11,989.00	\$6,459.50	\$60,791.00	\$988,934.00	\$25,206.00	\$7,686.00	\$21,912.00	\$14,543.00	\$39,016.00	\$1,176,536.50
WOODRUFF	\$1,547.50	\$1,315.50	\$9,989.00	\$122,821.00	\$2,294.00	\$880.00	\$2,623.00	\$1,409.00	\$4,388.00	\$147,267.00
YELL	\$202.50	\$346.00	\$5,816.00	\$265,907.00	\$6,456.00	\$1,874.00	\$4,984.00	\$3,593.00	\$9,683.00	\$298,861.50

<b>GRAND TOTALS</b>	*Cash 3	*Cash 4	*Fast Play	*Instant	*Lotto	*Lucky for	*Mega Millions	*Natural State	*Powerball	*Total Sales
				Settlements		Life		Jackpot		
	\$1,053,544.00	\$577,487.50	\$1,548,324.00	\$39,358,105.00	\$1,159,510.00	\$630,560.00	\$1,138,083.00	\$792,271.00	\$2,053,702.00	\$48,311,586.50



### Arkansas Scholarship Lottery Retailer, Terminal Counts, and Vendor Service Highlights **Intralot**



### January 2025

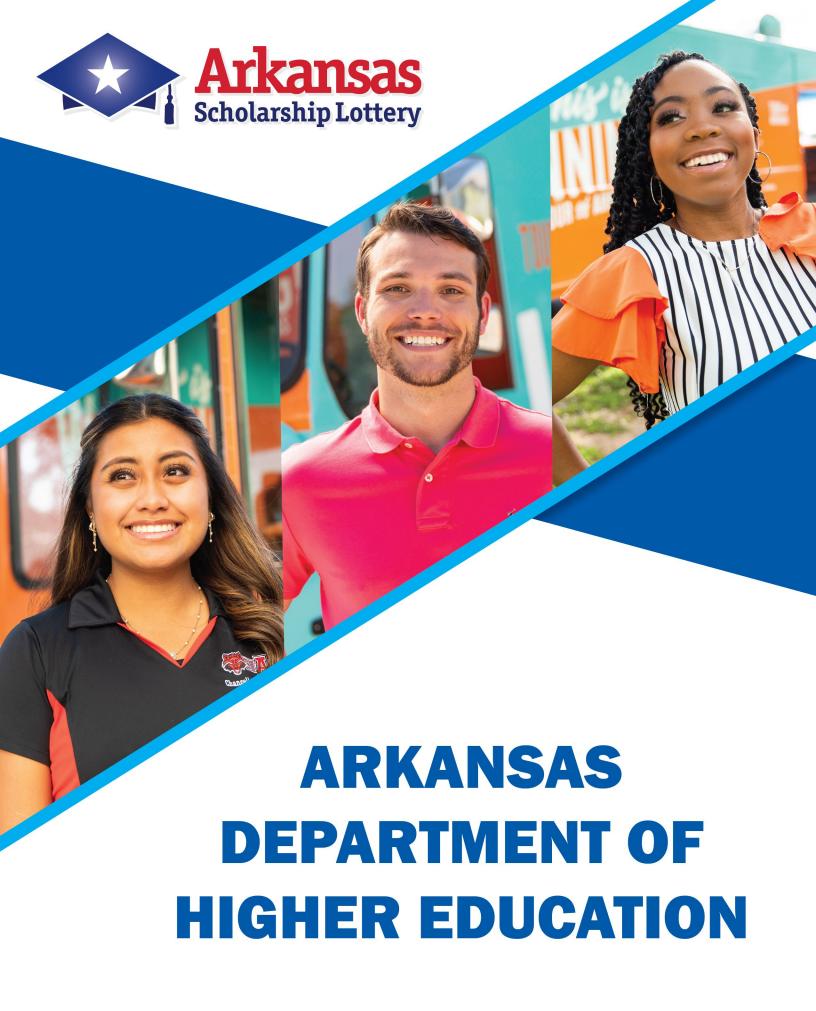
Retailer Count by Status								
Active	1,976							
Renewal	65							
Total	2,041							

Terminal Count by Type							
Photon	2,128						
TVM	124						
DreamTouch Smart	83						
Total	2,335						

### **Monthly Highlights**

- ▶ 4,446,192 Total transactions processed through the Arkansas Scholarship Lottery System in January
- 696 service tickets resolved by Field Service and the Call Center for the month of January
- 552 Preventative Maintenance Actions completed by Field Service Technicians for the month of January







## Arkansas Department of Finance and Administration Office of the Arkansas Lottery ADHE Requests January 1 through January 31, 2025

Paid ADHE fiscal year 2024 Administrative Expenses Reimbursement request in the amount of \$693,047.68. Such request was presented to, and reviewed by, the Lottery Oversight Sub-Committee at their September 19, 2024 meeting.





### **Division of Higher Education**

101 E. Capitol Ave., Suite 300 • Little Rock, Arkansas • 72201-3827 • (501) 371-2000 • Fax (501) 371-2001

Jacob Oliva Secretary Ken Warden, Ed.D. Commissioner

August 1, 2024

Ms. Sharon Strong, Executive Director Arkansas Scholarship Lottery P.O. Box 3238 Little Rock, AR 72203-3238

Dear Ms. Strong:

Pursuant A.C.A 23-115-801(d)(2)(B), I am requesting reimbursement in the amount of \$693,047.68 for the Arkansas Division of Higher Education FY 2024 reimbursable administrative direct costs associated with the scholarships awarded funded with the net proceeds of the Arkansas Scholarship Lottery. Please find attached a breakdown of these costs.

Upon receipt of the reimbursement, the funds will be deposited to the Higher Education Grants Fund. If you require additional information or have questions, please contact Nick Fuller at 501.371.2026.

Sincerely,

Dr. Ken Warden, Ed.D.

Commissioner

## Arkansas Department of Higher Education Academic Challenge Scholarship Administrative Expense Fiscal 2024 Expenses

Regular Salaries	\$ 345,894.08
Extra Help	\$ 3,744.00
Personal Services Matching	\$ 79,550.05
Operating Expense	\$ 263,859.55
Professional Fees	\$ -
Capital Outlay	\$ -
Total	\$693,047.68

### FY24 Expense Detail

Ledger Code	Description	Expense
	501:00:00 Regular Salaries	\$ 345,894.08
5010001000	00 Regular Salaries	\$ 345,894.08
	501:00:01 Extra Help	\$ 3,744.00
5010002000	01 Extra Help Sal	\$ 3,744.00
	501:00:03 Personal Services Matching	\$ 79,550.05
5010005000	03 FICA & Medic Exp	\$ 24,982.79
5010007000	03 Retirement Exp	\$ 52,702.75
5010008000	03 Unemploy Comp Exp	\$ 8.99
5010010000	03 WORKERS COMPENSATION PREMIUM TAX	\$ 88.21
5010006500	Agency Cost of ARCAP	\$ 1,767.31
	502:00:02 Operating Expenses	\$ 263,859.55
5030017000	Software Maintenance	\$ 262,500.00
2110001000	Vendor AP	\$ 1,120.00
5020002000	Telecomm Wired	\$ 239.55
	506:00:10 Professional Fees	\$ -
5060001000	Professional Adm Fee	\$ -
	512:00:11 Capital Outlay	\$ -





## DFA/Office of the Arkansas Lottery Instant & Fast Play Games January 2025

Sales for the following instant games began January 7, 2025. No ending dates have been determined for these games.

\$1 **\$100** Frenzy \$2 **\$200** Frenzy

\$5 **\$500 Frenzy** 

\$10 **\$5,000** Frenzy

\$20 **\$50,000** Frenzy

There were no new Fast Play games that started sales in January 2025.



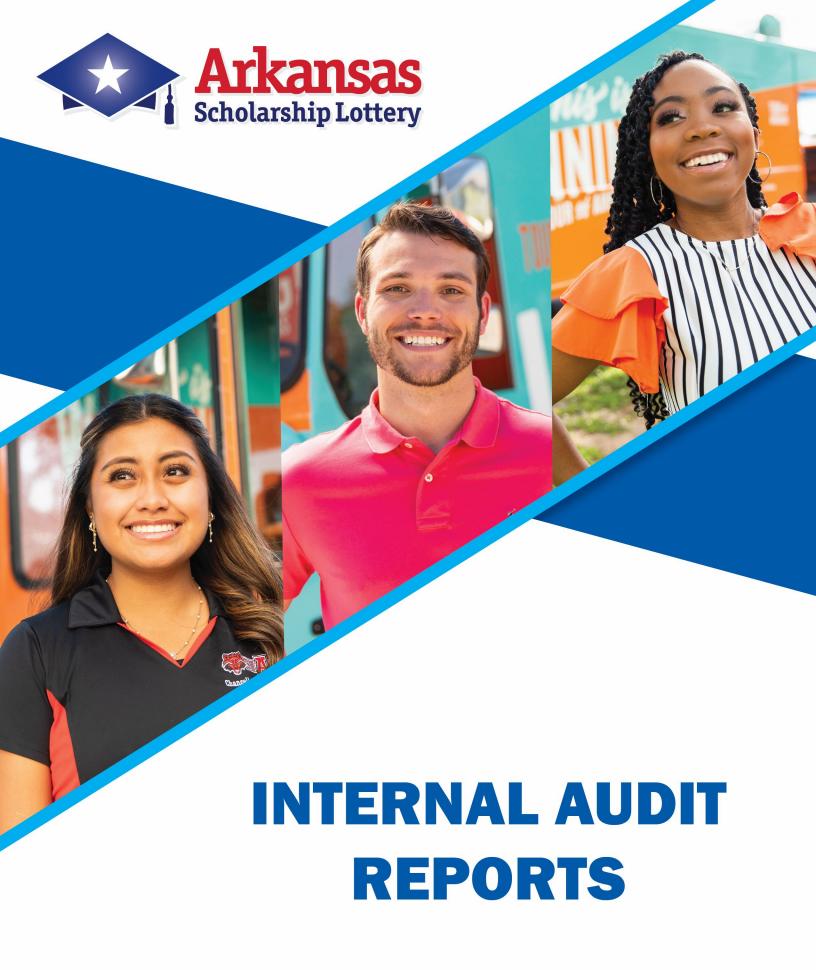




## Arkansas Department of Finance and Administration Office of the Arkansas Lottery Contracts January 1 through January 31, 2025

There were no contracts entered into in excess of \$20,000 by Arkansas Department of Finance and Administration Office of the Arkansas Lottery during the month of January 2025.



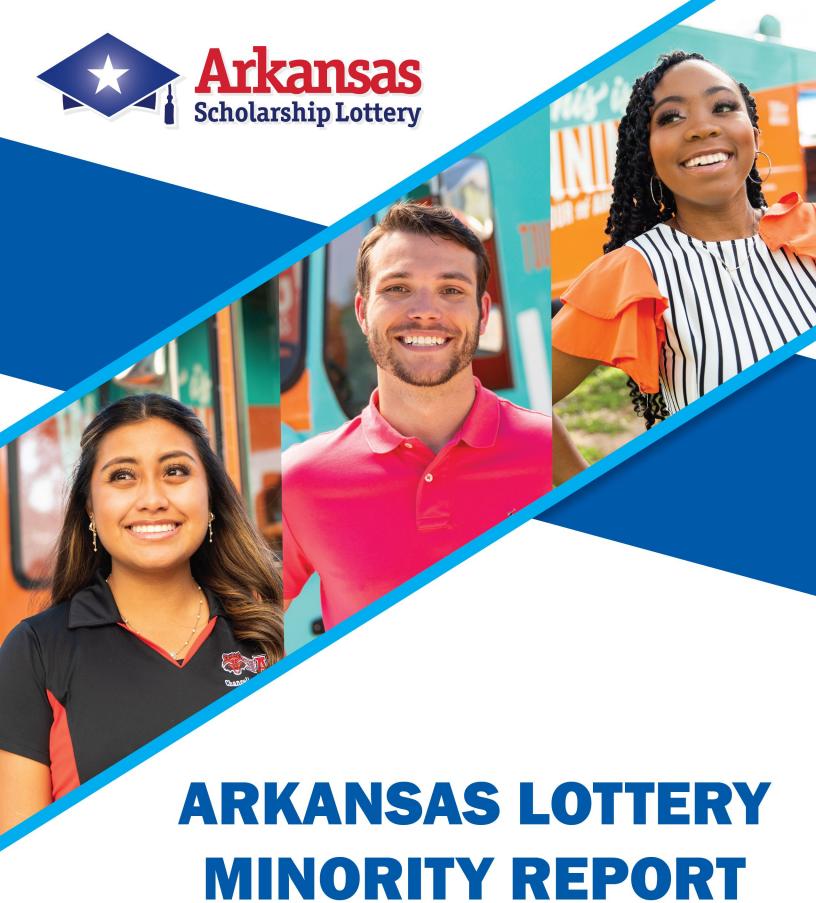




# Arkansas Department of Finance and Administration Office of the Arkansas Lottery Internal Auditor Reports January 1 through January 31, 2025

Office of the Arkansas Lottery had no audit reports issued during the month of January 2025.





### ARKANSAS DEPARTMENT OF FINANCE AND ADMINISTRATION OFFICE OF THE ARKANSAS LOTTERY

### OFFICE OF THE ARKANSAS LOTTERY MINORITY AND FEMALE OWNED DIVERSITY COMPLIANCE REPORT January 1 through January 31, 2025

Vendors	Goods or Services	<b>Diversity Classification</b>	Diversity Classification		classification January 2025		n January 2025 FY		FY 2025 Total
Government Supply Services	Office Furniture/Supplies	CMBE	\$	866.92	\$	2,295.07			
A-Absolute Moving & Hauling	Moving Office Furniture	CMBE	\$	-	\$	1,363.34			
		Totals	\$	866.92	\$	3,658.41			

### INTRALOT MINORITY AND FEMALE OWNED DIVERSITY COMPLIANCE REPORT January 1 through January 31, 2025

Vendors	Goods or Services	Diversity Classification	January 2025	FY 2025 Total
J Kelly Referrals and Informations Services	Call Center/Information Services	CMBE	\$ 25,630.42	\$ 223,815.16
		Totals	\$ 25,630.42	\$ 223,815.16

### SCIENTIFIC GAMES MINORITY AND FEMALE OWNED DIVERSITY COMPLIANCE REPORT

January 1 through January 31, 2025

Vendors	Goods or Services	Diversity Classification		January 2025		FY 2025 Total
Expedited Transportation Service	Transportation Services	DBE	\$	3,991.66	\$	26,099.12
Pure Cleaning Services	Janitorial Servies	MBE	\$	1,226.26	\$	8,998.04
Ingage, LLC	Fulfillment Services and Prizes	WBE	\$	-	\$	7,169.11
		Totals	. ¢	5 217 92	4	12 266 27