

OFFICE OF THE ARKANSAS LOTTERY

Post Office Box 3238 Little Rock, Arkansas 72203-3238

Phone: (501) 683-2000 Fax: (501) 683-1878 http://myarkansaslottery.com

December 10, 2018

The Honorable Asa Hutchinson Governor of Arkansas State Capitol Little Rock, AR 72201

RE: Monthly Disclosure Reports

Dear Governor Hutchinson:

On behalf of the Arkansas Department of Finance and Administration and the Office of the Arkansas Lottery, pursuant to A.C.A. §§ 23-115-206 and 23-115-302, please accept the attached disclosure reports for the month of November 2018. The reports contain the following information:

- 1. Contracts Awarded
- 2. Debt Set-Off Collections
- 3. Retailer Losses
- 4. Breakdown of Lottery Sales per County
- 5. Total Number of Retailers
- 6. Total Lottery Revenue
- 7. Prize Disbursements
- 8. Operating Expenses
- 9. Net Assets
- 10. Administrative Expenses
- 11. Unclaimed Prize Report
- 12. DFA Office of the Arkansas Lottery Minority- and Female-owned Business Report
- 13. DFA Office of the Arkansas Lottery Vendor Minority- and Female-owned Business Report
- 14. DFA Office of the Arkansas Lottery Demographics
- 15. Internal Auditor Report
- 16. Instant Ticket Games Released

Please call me if you have any questions or need additional information.

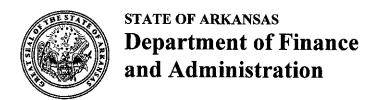
Respectfully submitted,

Bishop Woosley

Director

Enclosures

cc: Mr. Larry Walther, Director, Arkansas Department of Finance and Administration



OFFICE OF THE ARKANSAS LOTTERY

Post Office Box 3238 Little Rock, Arkansas 72203-3238 Phone: (501) 683-2000

Fax: (501) 683-1878 http://myarkansaslottery.com

December 10, 2018

The Honorable Keith Ingram, Chair
The Honorable Chris Richey, Chair
Arkansas Legislative Council Lottery Oversight Subcommittee
One Capitol Mall, Room R-501
Little Rock, AR 72201

RE: Monthly Disclosure Reports

Gentlemen:

On behalf of the Arkansas Department of Finance and Administration and the Office of the Arkansas Lottery, pursuant to A.C.A. §§ 23-115-206 and 23-115-302, please accept the attached disclosure reports for the month of November 2018. The reports contain the following information:

- 1. Contracts Awarded
- Debt Set-Off Collections
- 3. Retailer Losses
- 4. Breakdown of Lottery Sales per County
- 5. Total Number of Retailers
- 6. Total Lottery Revenue
- 7. Prize Disbursements
- 8. Operating Expenses
- 9. Net Assets
- 10. Administrative Expenses
- 11. Unclaimed Prize Report
- 12. DFA Office of the Arkansas Lottery Minority- and Female-owned Business Report
- 13. DFA Office of the Arkansas Lottery Vendor Minority- and Female-owned Business Report
- 14. DFA Office of the Arkansas Lottery Demographics
- 15. Internal Auditor Report
- 16. Instant Ticket Games Released

Please call me if you have any questions or need additional information.

Respectfully submitted,

Bishop Woosley

Director

Enclosures

cc: Mr. Larry Walther, Director, Arkansas Department of Finance and Administration

Arkansas Department of Finance and Administration Office of the Arkansas Lottery Term Contracts for Goods and Services November 1 through November 30, 2018

No term contracts were entered into by the Arkansas Department of Finance and Administration Office of the Arkansas Lottery during the month of November 2018.

Arkansas Department of Finance and Administration Office of the Arkansas Lottery Debt Set-Off and Retailer Losses November 2018

1. Debt Set-Off Collections:

a. Arkansas Department of Finance and Administration \$11,175.02
 b. Arkansas Office of Child Support Enforcement - Child Support \$1,000.00
 Total Debt Set-Off: \$12,175.02

2. Retailer Losses: \$0.00

ARKANSAS DEPARTMENT OF FINANCE AND ADMINISTRATION OFFICE OF THE ARKANSAS LOTTERY RETAIL SALES BY COUNTY

November 1 through November 30, 2018

COUNTY	CASH 3	CASH 4	FAST PLAY	INSTANT SETTLEMENTS	LUCKY FOR LIFE	MEGA MILLIONS	NATURAL STATE JACKPOT	POWERBALL	TOTAL SALES FOR COUNTY
ARKANSAS	\$9,826.00	\$6,203.00	\$11,031.00	\$435,325.00	\$2,116.00	\$17,097.00	\$6,175.00	\$19,841.00	\$507,614.00
ASHLEY	\$12,850.50	\$12,679.00	\$8,299.00	\$131,770.00	\$950.00	\$7,755.00	\$2,514.00	\$10,887.00	\$187,704.50
BAXTER	\$2,594.00	\$1,588.00	\$12,710.00	\$357,365.00	\$5,478.00	\$21,289.00	\$13,801.00	\$29,381.00	\$444,206.00
BENTON	\$7,399.00	\$3,193.00	\$21,771.00	\$1,069,479.00	\$12,616.00	\$93,950.00	\$26,796.00	\$122,693.00	\$1,357,897.00
BOONE	\$2,185.50	\$1,602.00	\$27,590.00	\$432,251.00	\$1,876.00	\$15,827.00	\$6,068.00	\$22,166.00	\$509,565.50
BRADLEY	\$1,697.50	\$2,416.50	\$5,015.00	\$153,640.00	\$950.00	\$4,552.00	\$1,838.00	\$5,538.00	\$175,647.00
CALHOUN	\$4,579.00	\$821.50	\$3,674.00	\$54,300.00	\$390.00	\$1,730.00	\$732.00	\$2,276.00	\$68,502.50
CARROLL	\$262.50	\$412.50	\$5,063.00	\$235,335.00	\$1,386.00	\$10,105.00	\$4,189.00	\$13,904.00	\$270,657.00
CHICOT	\$7,046.50	\$5,413.00	\$2,917.00	\$172,776.00	\$4,222.00	\$30,212.00	\$7,814.00	\$39,285.00	\$269,685.50
CLARK	\$1,858.00	\$1,188.00	\$19,572.00	\$300,198.00	\$1,458.00	\$12,430.00	\$6,125.00	\$14,704.00	\$357,533.00
CLAY	\$206.50	\$98.00	\$2,354.00	\$112,813.00	\$514.00	\$3,865.00	\$1,701.00	\$5,165.00	\$126,716.50
CLEBURNE	\$1,513.00	\$108.50	\$13,106.00	\$241,071.00	\$2,704.00	\$16,105.00	\$8,911.00	\$19,188.00	\$302,706.50
CLEVELAND	\$314.50	\$336.50	\$997.00	\$50,782.00	\$658.00	\$1,958.00	\$1,070.00	\$2,624.00	\$58,740.00
COLUMBIA	\$14,341.50	\$6,848.00	\$14,693.00	\$254,744.00	\$2,308.00	\$8,385.00	\$4,121.00	\$11,605.00	\$317,045.50
CONWAY	\$4,597.00	\$1,986.00	\$12,594.00	\$364,483.00	\$1,530.00	\$15,468.00	\$7,148.00	\$18,393.00	\$426,199.00
CRAIGHEAD	\$12,583.50	\$6,741.50	\$47,022.00	\$1,367,455.00	\$5,758.00	\$45,670.00	\$19,597.00	\$56,871.00	\$1,561,698.00
CRAWFORD	\$1,468.50	\$950.00	\$8,439.00	\$320,907.00	\$3,370.00	\$28,358.00	\$15,295.00	\$35,143.00	\$413,930.50
CRITTENDEN	\$19,845.50	\$11,588.00	\$9,355.00	\$534,851.00	\$5,896.00	\$37,261.00	\$12,294.00	\$48,198.00	\$679,288.50
CROSS	\$3,822.50	\$2,838.50	\$9,560.00	\$234,272.00	\$928.00	\$6,838.00	\$3,036.00	\$8,757.00	\$270,052.00
DALLAS	\$1,801.00	\$1,136.00	\$3,643.00	\$134,245.00	\$742.00	\$5,218.00	\$2,563.00	\$6,439.00	\$155,787.00
DESHA	\$2,241.50	\$1,733.00	\$4,811.00	\$160,134.00	\$1,334.00	\$9,928.00	\$3,856.00	\$11,628.00	\$195,665.50
DREW	\$2,352.50	\$1,331.50	\$8,325.00	\$212,959.00	\$2,130.00	\$12,261.00	\$4,043.00	\$14,423.00	\$257,825.00
FAULKNER	\$10,309.50	\$5,725.00	\$59,978.00	\$1,120,921.00	\$8,722.00	\$60,403.00	\$31,154.00	\$73,654.00	\$1,370,866.50
FRANKLIN	\$482.50	\$94.50	\$8,257.00	\$174,980.00	\$2,520.00	\$10,442.00	\$3,713.00	\$12,852.00	\$213,341.00
FULTON	\$320.00	\$137.50	\$2,075.00	\$70,751.00	\$762.00	\$2,552.00	\$1,584.00	\$3,675.00	\$81,856.50
GARLAND	\$8,967.00	\$5,804.50	\$38,034.00	\$861,564.00	\$10,798.00	\$74,559.00	\$44,502.00	\$86,782.00	\$1,131,010.50
GRANT	\$809.50	\$227.00	\$11,890.00	\$133,910.00	\$1,470.00	\$9,583.00	\$4,194.00	\$10,982.00	\$173,065.50
GREENE	\$1,306.00	\$677.50	\$31,647.00	\$580,927.00	\$3,566.00	\$21,883.00	\$7,842.00	\$27,057.00	\$674,905.50
HEMPSTEAD	\$43,916.50	\$12,828.50	\$15,029.00	\$322,702.00	\$1,658.00	\$9,948.00	\$3,403.00	\$11,335.00	\$420,820.00
HOT SPRING	\$1,172.00	\$559.50	\$10,616.00	\$284,027.00	\$2,352.00	\$16,861.00	\$6,963.00	\$19,779.00	\$342,329.50

ARKANSAS DEPARTMENT OF FINANCE AND ADMINISTRATION OFFICE OF THE ARKANSAS LOTTERY RETAIL SALES BY COUNTY

November 1 through November 30, 2018

COUNTY	CASH 3	CASH 4	FAST PLAY	INSTANT SETTLEMENTS	LUCKY FOR LIFE	MEGA MILLIONS	NATURAL STATE JACKPOT	POWERBALL	TOTAL SALES FOR COUNTY
HOWARD	\$19,674.00	\$7,078.00	\$9,461.00	\$190,465.00	\$1,538.00	\$6,285.00	\$2,638.00	\$7,067.00	\$244,206.00
INDEPENDENCE	\$3,894.00	\$1,103.50	\$47,094.00	\$556,537.00	\$2,430.00	\$22,482.00	\$10,568.00	\$27,089.00	\$671,197.50
IZARD	\$117.50	\$41.50	\$7,141.00	\$63,721.00	\$610.00	\$4,619.00	\$3,008.00	\$5,731.00	\$84,989.00
JACKSON	\$15,692.50	\$7,722.00	\$23,793.00	\$307,395.00	\$1,972.00	\$10,237.00	\$5,667.00	\$12,058.00	\$384,536.50
JEFFERSON	\$41,348.50	\$31,784.00	\$41,109.00	\$1,325,471.00	\$9,712.00	\$56,951.00	\$26,076.00	\$64,155.00	\$1,596,606.50
JOHNSON	\$578.50	\$833.00	\$6,911.00	\$231,460.00	\$1,576.00	\$11,248.00	\$4,591.00	\$13,978.00	\$271,175.50
LAFAYETTE	\$6,863.50	\$1,900.50	\$3,361.00	\$63,342.00	\$512.00	\$2,245.00	\$683.00	\$2,703.00	\$81,610.00
LAWRENCE	\$1,061.50	\$371.00	\$8,455.00	\$209,445.00	\$840.00	\$7,147.00	\$2,381.00	\$9,763.00	\$239,463.50
LEE	\$2,103.00	\$5,649.00	\$4,638.00	\$63,694.00	\$544.00	\$3,485.00	\$1,326.00	\$3,966.00	\$85,405.00
LINCOLN	\$216.00	\$377.50	\$4,372.00	\$96,900.00	\$712.00	\$4,827.00	\$2,391.00	\$5,337.00	\$115,132.50
LITTLE RIVER	\$4,593.50	\$2,950.50	\$2,195.00	\$80,215.00	\$536.00	\$6,060.00	\$1,456.00	\$5,983.00	\$103,989.00
LOGAN	\$1,199.50	\$156.50	\$7,790.00	\$178,737.00	\$1,526.00	\$10,276.00	\$4,012.00	\$13,453.00	\$217,150.00
LONOKE	\$10,156.50	\$4,697.00	\$30,723.00	\$783,783.00	\$6,210.00	\$43,025.00	\$20,238.00	\$50,638.00	\$949,470.50
MADISON	\$34.00	\$80.00	\$389.00	\$66,861.00	\$688.00	\$5,680.00	\$1,903.00	\$7,516.00	\$83,151.00
MARION	\$2,687.50	\$705.50	\$10,122.00	\$188,730.00	\$2,388.00	\$7,580.00	\$6,219.00	\$9,999.00	\$228,431.00
MILLER	\$22,815.00	\$9,311.50	\$20,526.00	\$467,209.00	\$4,010.00	\$19,198.00	\$5,707.00	\$21,088.00	\$569,864.50
MISSISSIPPI	\$39,712.50	\$16,209.00	\$11,947.00	\$539,127.00	\$1,732.00	\$15,756.00	\$4,599.00	\$20,885.00	\$649,967.50
MONROE	\$3,109.00	\$2,593.50	\$5,124.00	\$143,485.00	\$592.00	\$7,372.00	\$3,139.00	\$8,707.00	\$174,121.50
MONTGOMERY	\$85.00	\$153.00	\$3,061.00	\$19,479.00	\$374.00	\$2,874.00	\$1,028.00	\$3,295.00	\$30,349.00
NEVADA	\$1,711.00	\$1,671.00	\$3,845.00	\$176,988.00	\$866.00	\$4,580.00	\$1,671.00	\$5,129.00	\$196,461.00
NEWTON	\$54.00	\$30.00	\$7,834.00	\$50,667.00	\$346.00	\$2,130.00	\$956.00	\$2,664.00	\$64,681.00
OUACHITA	\$11,722.00	\$4,835.00	\$28,581.00	\$530,164.00	\$1,694.00	\$13,360.00	\$5,826.00	\$16,536.00	\$612,718.00
PERRY	\$612.50	\$388.00	\$2,691.00	\$87,302.00	\$444.00	\$4,539.00	\$1,817.00	\$4,942.00	\$102,735.50
PHILLIPS	\$9,193.00	\$5,571.50	\$8,550.00	\$179,708.00	\$2,890.00	\$20,142.00	\$5,123.00	\$25,468.00	\$256,645.50
PIKE	\$174.00	\$82.00	\$8,177.00	\$103,197.00	\$892.00	\$5,601.00	\$2,916.00	\$6,183.00	\$127,222.00
POINSETT	\$6,250.50	\$1,325.50	\$18,961.00	\$444,572.00	\$1,314.00	\$11,807.00	\$6,084.00	\$14,530.00	\$504,844.00
POLK	\$824.50	\$38.00	\$8,247.00	\$111,203.00	\$1,420.00	\$9,950.00	\$4,417.00	\$12,458.00	\$148,557.50
POPE	\$5,847.00	\$2,260.00	\$17,217.00	\$715,657.00	\$5,044.00	\$37,397.00	\$16,790.00	\$44,704.00	\$844,916.00
PRAIRIE	\$2,988.00	\$1,574.00	\$7,034.00	\$175,722.00	\$432.00	\$6,136.00	\$1,740.00	\$6,776.00	\$202,402.00
PULASKI	\$105,681.50	\$85,416.00	\$233,386.00	\$5,787,407.00	\$51,502.00	\$291,566.00	\$133,132.00	\$330,095.00	\$7,018,185.50
RANDOLPH	\$113.50	\$582.00	\$6,041.00	\$122,940.00	\$1,460.00	\$5,502.00	\$2,235.00	\$7,502.00	\$146,375.50

ARKANSAS DEPARTMENT OF FINANCE AND ADMINISTRATION OFFICE OF THE ARKANSAS LOTTERY RETAIL SALES BY COUNTY

November 1 through November 30, 2018

COUNTY	CASH 3	CASH 4	FAST PLAY	INSTANT SETTLEMENTS	LUCKY FOR LIFE	MEGA MILLIONS	NATURAL STATE JACKPOT	POWERBALL	TOTAL SALES FOR COUNTY
SAINT FRANCIS	\$16,512.50	\$10,968.00	\$7,406.00	\$276,514.00	\$2,174.00	\$13,512.00	\$4,091.00	\$16,797.00	\$347,974.50
SALINE	\$13,107.50	\$6,325.50	\$120,385.00	\$963,495.00	\$11,098.00	\$62,575.00	\$31,442.00	\$71,923.00	\$1,280,351.00
SCOTT	\$95.00	\$23.00	\$5,250.00	\$79,695.00	\$486.00	\$4,990.00	\$1,708.00	\$6,249.00	\$98,496.00
SEARCY	\$45.00	\$411.00	\$1,974.00	\$76,822.00	\$894.00	\$3,954.00	\$1,656.00	\$5,276.00	\$91,032.00
SEBASTIAN	\$10,503.50	\$5,252.00	\$14,661.00	\$742,490.00	\$10,444.00	\$71,911.00	\$29,614.00	\$92,234.00	\$977,109.50
SEVIER	\$1,111.50	\$915.00	\$2,253.00	\$103,685.00	\$786.00	\$6,578.00	\$1,448.00	\$6,900.00	\$123,676.50
SHARP	\$698.50	\$438.50	\$12,459.00	\$221,740.00	\$1,292.00	\$9,711.00	\$5,213.00	\$12,628.00	\$264,180.00
STONE	\$998.00	\$209.50	\$4,220.00	\$102,811.00	\$1,004.00	\$5,483.00	\$3,383.00	\$6,789.00	\$124,897.50
UNION	\$48,197.00	\$23,593.50	\$24,900.00	\$728,730.00	\$3,848.00	\$23,763.00	\$7,997.00	\$29,378.00	\$890,406.50
VAN BUREN	\$1,049.50	\$574.00	\$5,007.00	\$141,638.00	\$1,040.00	\$8,621.00	\$3,919.00	\$10,731.00	\$172,579.50
WASHINGTON	\$9,817.50	\$6,157.00	\$20,699.00	\$1,219,054.00	\$14,376.00	\$93,842.00	\$33,499.00	\$119,430.00	\$1,516,874.50
WHITE	\$5,781.50	\$3,671.50	\$45,779.00	\$909,464.00	\$5,324.00	\$39,316.00	\$20,182.00	\$45,535.00	\$1,075,053.00
WOODRUFF	\$2,957.50	\$2,572.00	\$1,135.00	\$95,936.00	\$700.00	\$4,318.00	\$1,489.00	\$5,302.00	\$114,409.50
YELL	\$826.50	\$113.00	\$9,659.00	\$197,162.00	\$1,264.00	\$9,367.00	\$5,682.00	\$11,181.00	\$235,254.50

GRAND TOTALS	*Cash 3	*Cash 4	*Fast Play	*Instant	*Lucky for	*Mega Millions	*Natural State	*Powerball	*Total Sales
				Settlements	Life		Jackpot		
	\$615,483.00	\$355,979.00	\$1,304,630.00	\$30,801,756.00	\$252,698.00	\$1,630,491.00	\$704,702.00	\$1,975,976.00	\$37,641,715.00

*Estimates

Arkansas Department of Finance and Administration Office of the Arkansas Lottery Total Number of Active Retailers November 2018

There were 1,928 active retailers as of November 30, 2018.

Arkansas Department of Finance and Administration Office of the Arkansas Lottery Statement of Net Position November 30, 2018

ASSETS

AGSETG	
Current assets:	
Cash and cash equivalents	\$ 7,185,090.85
Restricted assets:	
Cash and cash equivalents	73,004,849.12
Accounts receivable	12,503,564.40
Prepaid items	123,376.58
Total current assets	92,816,880.95
Non-current assets:	
Restricted assets:	
Cash and cash equivalents	20,766,762.57
Deposits with Multi-State Lottery Association	2,560,264.77
Capital assets (Net of accumulated depreciation)	401,947.24
Total non-current assets	23,728,974.58
Total Horr-current assets	20,120,014.00
Total assets	116,545,855.53
Deferred outflows of resources:	
Related to pension	1,671,766.67
Totaled to periodic	.,0,
Total assets and deferred outflows of resources	\$ 118,217,622.20
LIABILITIES	
Current liabilities:	
Accounts payable	\$ 1,456,731.38
Prizes payable	19,852,433.91
Accrued and other liabilities	2,788,985.39
Due to other funds of the State	797,634.59
Due to Education Trust Account Due to Workforce Challenge Trust Account	30,344,726.59 38,099,665.97
	333,853.22
Compensated absences OPEB Obligation	105,120.06
Unearned revenue	335,891.19
Total current liabilities	94,115,042.30
Total surront habilities	01,110,012.00
Long-Term liabilities:	
Net other post employment benefits	3,459,545.99
Net pension liability	5,110,275.00
Total long-term liabilities	8,569,820.99
Total liabilities	102,684,863.29
	,,,,,,,,,,,,,,,,,,,,,,,,,,,,,,,,,,,,,,,
Deferred inflows of resources:	
	400.050.00
Related to pension	466,356.00
Related to OPEB	147,211.58
Total deferred inflows of resources	613,567.58
T . 18 18	100 000 100 07
Total liabilities and deferred inflows of resources	103,298,430.87
NET BOOKEN	
NET POSITION	
Net position:	404.047.04
Invested in capital assets	401,947.24
Restricted for:	00 000 000 00
Scholarship shortfall reserve	20,000,000.00
Retailer fidelity reserve	196,177.51
Retailer bond reserve	670,585.06
Deposits with Multi-State Lottery Association	2,560,264.77
Unclaimed prizes reserve	4,460,456.56
Unrestricted (deficit)	(13,370,239.81)
Total not position	14 040 404 20
Total net position	14,919,191.33
Total liabilities, deferred inflows of resources and net position	\$ 118,217,622.20
rotal maximuos, actorica ilinows of resources and net position	Ψ 110,211,022.20

Arkansas Department of Finance and Administration Office of the Arkansas Lottery Statement of Revenues, Expenses and Change in Net Position For Five Months Ended November 30, 2018

Operating revenues	Current month	Year to date
Operating revenues: Instant ticket sales Online ticket sales Retailer application, fidelity, bond and service fees Other revenue	\$ 30,843,701.00 6,806,385.00 49,930.00 0.00	\$ 160,505,524.00 52,385,660.50 339,559.16 0.00
Total operating revenues	37,700,016.00	213,230,743.66
Operating expenses:		
Instant game prizes	21,578,275.51	114,376,734.94
Online game prizes	3,584,543.44	27,183,190.85
Retailer commissions	2,117,541.39	11,933,883.44
Gaming contract costs	1,641,992.50	11,101,262.23
Compensation and benefits	421,089.96	2,127,572.80
Marketing, advertising and promotions	499,051.47	3,873,343.01
General and administrative expenses	362,230.73	2,296,893.22
Services provided by Arkansas Department of Higher Education	38,000.00	189,000.00
Services provided by Arkansas Legislative Audit	23,333.00	116,665.00
Legal and professional services	328.78	667.23
Depreciation	10,471.09	47,696.02
Total operating expenses	30,276,857.87	173,246,908.74
Operating income (1)	7,423,158.13	39,983,834.92
Non-operating revenue:		
Interest income	200,988.78	955,110.71
Income before transfers	7,624,146.91	40,938,945.63
Transfers to:		
Education Trust Account (2)	(6,821,411.01)	(37,106,529.27)
Change in net position	\$ 802,735.90	3,832,416.36
Total net position - beginning		11,086,774.97
Total net position - ending		\$ 14,919,191.33

¹⁾ Includes all GAAP related accounting items including unclaimed prizes.

²⁾ Reflects adjustment of sales and prizes expense to a modified cash basis and does not include unclaimed prizes.

Arkansas Department of Finance and Administration Office of the Arkansas Lottery Statement of Revenues and Expenses Budget Comparisons For Five Months Ended November 30, 2018

	CM Actual	%	CM Budget	%	CM Variance	YTD Actual	%	YTD Budget	%	YTD Variance
Operating revenues:										
Instant games	\$ 30,843,701.00	81.81	\$ 30,461,000.00	81.60	\$ 382,701.00	\$ 160,505,524.00	75.27	\$ 157,687,000.00	82.03	2,818,524.00
Online games	6,806,385.00	18.05	6,810,000.00	18.24	(3,615.00)	52,385,660.50	24.57	34,169,000.00	17.77	18,216,660.50
Retailer fees	49,930.00	0.13	59,000.00	0.16	(9,070.00)	339,559.16	0.16	381,000.00	0.20	(41,440.84)
Other revenue	-	-	1,000.00	0.00	(1,000.00)	-	0.00	5,000.00	0.00	(5,000.00)
		•		0.00%	<u>.</u>					
Total operating revenues	37,700,016.00	100.00	37,331,000.00	100.00	369,016.00	213,230,743.66	100.00	192,242,000.00	100.00	20,988,743.66
Operating expenses:										
Instant game prizes	21,578,275.51	57.24	21,793,000.00	58.38	(214,724.49)	114,376,734.94	53.64	112,889,000.00	58.72	1,487,734.94
Online game prizes	3,584,543.44	9.51	3,651,000.00	9.78	(66,456.56)	27,183,190.85	12.75	18,322,000.00	9.53	8,861,190.85
Retailer commissions	2,117,541.39	5.62	2,102,000.00	5.63	15,541.39	11,933,883.44	5.60	10,825,000.00	5.63	1,108,883.44
Gaming contract costs	1,641,992.50	4.36	1,536,000.00	4.11	105,992.50	11,101,262.23	5.21	10,536,000.00	5.48	565,262.23
Compensation & benefits	421,089.96	1.12	447,000.00	1.20	(25,910.04)	2,127,572.80	1.00	2,265,000.00	1.18	(137,427.20)
Marketing, advertising & promotions	499,051.47	1.32	599,000.00	1.60	(99,948.53)	3,873,343.01	1.82	3,130,000.00	1.63	743,343.01
General and administrative expenses	362,230.73	0.96	368,000.00	0.99	(5,769.27)	2,296,893.22	1.08	1,842,000.00	0.96	454,893.22
Services provided by other agencies	61,333.00	0.16	63,000.00	0.17	(1,667.00)	305,665.00	0.14	319,000.00	0.17	(13,335.00)
Legal and professional service	328.78	0.00	500.00	0.00	(171.22)	667.23	0.00	2,500.00	0.00	(1,832.77)
Depreciation	10,471.09	0.03	16,000.00	0.04	(5,528.91)	47,696.02	0.02	73,000.00	0.04	(25,303.98)
Total operating expenses	30,276,857.87	80.31	30,575,500.00	81.90	(298,642.13)	173,246,908.74	81.25	160,203,500.00	83.33	13,043,408.74
Operating income	7,423,158.13	19.69	6,755,500.00	18.10	667,658.13	39,983,834.92	18.75	32,038,500.00	16.67	7,945,334.92
Non-operating revenue:										
Interest income	200,988.78	0.53	93,000.00	0.25	107,988.78	955,110.71	0.45	642,000.00	0.33	313,110.71
Income before transfers	\$ 7,624,146.91	20.22	\$ 6,848,500.00	18.35	\$ 775,646.91	\$ 40,938,945.63	19.20	\$ 32,680,500.00	17.00	8,258,445.63

Arkansas Department of Finance and Administration Office of the Arkansas Lottery Net Proceeds Transfer to Ed Trust Computation Modified Cash Basis For Five Months Ended November 30, 2018

		Year to date				
Operating revenues:		roa. to date				
Instant ticket (Settlements)	\$	159,889,195.00				
Online ticket sales		52,385,660.50				
Retailer application, fidelity and service fees		339,559.16				
Other revenue		0.00				
Total operating revenues		212,614,414.66				
Operating expenses:						
Instant game prizes (Settlements)		113,630,738.00				
Online game prizes		27,183,190.85				
Retailer commissions		11,933,883.44				
Gaming contract costs		11,101,262.23				
Compensation and benefits Marketing, advertising and promotions		2,127,572.80 3,873,343.01				
General and administrative expenses		2,296,893.22				
Services provided by ADHE		189,000.00				
Services provided by Legislative Audit Agency		116,665.00				
Legal and professional services		667.23				
Current year capital asset cost		104,548.53				
Total operating expenses		172,557,764.31				
Change in net proceeds from operations		40,056,650.35				
Non-operating revenue:						
Interest income		955,110.71				
Other non-operating income EDUCATION TRUST FUNDING-Current Year		0.00 (30,285,118.26)				
Less Act 1180 Unclaimed Prizes		(3,460,456.56)				
Less current year Fidelity Reserve Fees		(13,663.38)	restric	ted reserve	S	
Less current year Bond Reserve Fees		(96,500.00)				
Add back Write Off Retailer Bad Debt		9,080.60				
Less current year MUSL Reserves		(394,692.45)	see 2	3-115-103(1	7) ar	nd (19)(A)&(B)
Add OPEB expense in Comp and Benefits	_	51,000.00				
NET PROCEEDS EARNED-Current Month	\$	6,821,411.01				
		Transfer		nterest		Total
Academic Challenge Scholarship Trust	\$			975,124.98		30,344,726.59
July 2017 funding - 8/15/17	\$	6,610,939.69	\$	50,823.30	\$	6,661,762.99
August 2017 funding - 9/15/17 September 2017 funding - 10/15/17	\$ \$	8,850,323.23 6,688,470.75		62,418.31 66,863.18	\$ \$	8,912,741.54 6,755,333.93
Transfer from ADHE (final 2017 Adj) -10/15/17	\$	(120,270.21)		-	\$	(120,270.21)
Transfer to ADHE 10/6/17	\$	(35,000,000.00)		-	\$	(35,000,000.00)
October 2017 funding - 11/15/17	\$	5,619,710.41	\$	47,595.33	\$	5,667,305.74
Transfer to ADHE 11/21/17	\$	(3,500,000.00)	•	10 005 10	\$	(3,500,000.00)
November 2017 funding - 12/15/17 Transfer to Workforce Challenge Trust 12/1/17	\$ \$	6,648,202.58 (14,157,060.23)	Ъ	43,025.42	\$ \$	6,691,228.00 (14,157,060.23)
December 2017 funding - 1/15/18						
January 2018 funding - 2/15/18			\$	28.163.52	\$	6.583.355.77
carracty 2010 fariality 2,10,10	\$	6,555,192.25 8,181,641.65	\$ \$	28,163.52 49,219.69		6,583,355.77 8,230,861.34
Transfer to ADHE 2/9/18	\$ \$ \$	6,555,192.25 8,181,641.65 (30,000,000.00)	\$ \$	49,219.69	\$ \$ \$	8,230,861.34 (30,000,000.00)
Transfer to ADHE 2/9/18 February 2018 funding - 3/15/18	\$ \$ \$	6,555,192.25 8,181,641.65 (30,000,000.00) 5,923,173.53	\$ \$ \$	49,219.69 - 24,473.97	\$ \$ \$	8,230,861.34 (30,000,000.00) 5,947,647.50
Transfer to ADHE 2/9/18 February 2018 funding - 3/15/18 March 2018 funding - 4/15/18	\$ \$ \$ \$	6,555,192.25 8,181,641.65 (30,000,000.00) 5,923,173.53 7,920,841.38	\$ \$ \$	49,219.69	\$ \$ \$ \$	8,230,861.34 (30,000,000.00) 5,947,647.50 7,945,570.02
Transfer to ADHE 2/9/18 February 2018 funding - 3/15/18 March 2018 funding - 4/15/18 Transfer to ADHE 4/9/18	\$ \$ \$ \$ \$ \$ \$ \$	6,555,192.25 8,181,641.65 (30,000,000.00) 5,923,173.53 7,920,841.38 (15,000,000.00)	\$ \$ \$ \$	49,219.69 - 24,473.97 24,728.64 -	\$ \$ \$ \$ \$	8,230,861.34 (30,000,000.00) 5,947,647.50 7,945,570.02 (15,000,000.00)
Transfer to ADHE 2/9/18 February 2018 funding - 3/15/18 March 2018 funding - 4/15/18	***	6,555,192.25 8,181,641.65 (30,000,000.00) 5,923,173.53 7,920,841.38	\$ \$ \$	49,219.69 - 24,473.97	\$ \$ \$ \$	8,230,861.34 (30,000,000.00) 5,947,647.50 7,945,570.02
Transfer to ADHE 2/9/18 February 2018 funding - 3/15/18 March 2018 funding - 4/15/18 Transfer to ADHE 4/9/18 April 2018 funding - 5/15/18 May 2018 funding - 6/15/18 June 2018 funding - 7/15/18	***	6,555,192.25 8,181,641.65 (30,000,000.00) 5,923,173.53 7,920,841.38 (15,000,000.00) 7,171,153.54 8,010,337.20 13,323,691.32	\$ \$ \$ \$ \$ \$ \$ \$	49,219.69 - 24,473.97 24,728.64 - 21,843.56 27,287.60 40,921.32	\$ \$ \$ \$ \$ \$ \$ \$ \$ \$	8,230,861.34 (30,000,000.00) 5,947,647.50 7,945,570.02 (15,000,000.00) 7,192,997.10 8,037,624.80 13,364,612.64
Transfer to ADHE 2/9/18 February 2018 funding - 3/15/18 March 2018 funding - 4/15/18 Transfer to ADHE 4/9/18 April 2018 funding - 5/15/18 May 2018 funding - 6/15/18 June 2018 funding - 7/15/18 July 2018 funding - 8/15/18	***	6,555,192.25 8,181,641.65 (30,000,000.00) 5,923,173.53 7,920,841.38 (15,000,000.00) 7,171,153.54 8,010,337.20 13,323,691.32 4,998,834.07	\$ \$ \$ \$ \$ \$ \$ \$ \$ \$	49,219.69 -24,473.97 24,728.64 -21,843.56 27,287.60 40,921.32 67,794.66	\$ \$ \$ \$ \$ \$ \$ \$ \$ \$ \$	8,230,861.34 (30,000,000.00) 5,947,647.50 7,945,570.02 (15,000,000.00) 7,192,997.10 8,037,624.80 13,364,612.64 5,066,628.73
Transfer to ADHE 2/9/18 February 2018 funding - 3/15/18 March 2018 funding - 4/15/18 Transfer to ADHE 4/9/18 April 2018 funding - 5/15/18 May 2018 funding - 6/15/18 June 2018 funding - 7/15/18 July 2018 funding - 8/15/18 Aug 2018 funding - 9/15/18	\$\$\$\$\$	6,555,192.25 8,181,641.65 (30,000,000.00) 5,923,173.53 7,920,841.38 (15,000,000.00) 7,171,153.54 8,010,337.20 13,323,691.32 4,998,834.07 6,094,406.73	\$ \$ \$ \$ \$ \$ \$ \$ \$ \$ \$ \$	49,219.69 24,473.97 24,728.64 	\$\$\$\$\$\$\$\$\$\$\$	8,230,861.34 (30,000,000.00) 5,947,647.50 7,945,570.02 (15,000,000.00) 7,192,997.10 8,037,624.80 13,364,612.64 5,066,628.73 6,175,998.40
Transfer to ADHE 2/9/18 February 2018 funding - 3/15/18 March 2018 funding - 4/15/18 Transfer to ADHE 4/9/18 April 2018 funding - 5/15/18 May 2018 funding - 6/15/18 June 2018 funding - 7/15/18 July 2018 funding - 8/15/18	***	6,555,192.25 8,181,641.65 (30,000,000.00) 5,923,173.53 7,920,841.38 (15,000,000.00) 7,171,153.54 8,010,337.20 13,323,691.32 4,998,834.07	\$ \$ \$ \$ \$ \$ \$ \$ \$ \$ \$ \$ \$ \$	49,219.69 -24,473.97 24,728.64 -21,843.56 27,287.60 40,921.32 67,794.66	\$ \$ \$ \$ \$ \$ \$ \$ \$ \$ \$	8,230,861.34 (30,000,000.00) 5,947,647.50 7,945,570.02 (15,000,000.00) 7,192,997.10 8,037,624.80 13,364,612.64 5,066,628.73
Transfer to ADHE 2/9/18 February 2018 funding - 3/15/18 March 2018 funding - 4/15/18 Transfer to ADHE 4/9/18 April 2018 funding - 5/15/18 May 2018 funding - 6/15/18 June 2018 funding - 7/15/18 July 2018 funding - 8/15/18 Aug 2018 funding - 9/15/18 Sept 2018 funding - 9/15/18	***	6,555,192.25 8,181,641.65 (30,000,000.00) 5,923,173.53 7,920,841.38 (15,000,000.00) 7,171,153.54 8,010,337.20 13,323,691.32 4,998,834.07 6,094,406.73 7,699,685.71	\$ \$ \$ \$ \$ \$ \$ \$ \$ \$ \$ \$ \$ \$	49,219.69 24,473.97 24,728.64 	\$ \$ \$ \$ \$ \$ \$ \$ \$ \$ \$ \$ \$ \$ \$ \$ \$ \$ \$	8,230,861.34 (30,000,000.00) 5,947,647.50 7,945,570.02 (15,000,000.00) 7,192,997.10 8,037,624.80 13,364,612.64 5,066,628.73 6,175,998.40 7,783,450.82 (146,112.01) (35,000,000.00)
Transfer to ADHE 2/9/18 February 2018 funding - 3/15/18 March 2018 funding - 4/15/18 Transfer to ADHE 4/9/18 April 2018 funding - 5/15/18 May 2018 funding - 6/15/18 June 2018 funding - 7/15/18 July 2018 funding - 8/15/18 July 2018 funding - 8/15/18 Aug 2018 funding - 9/15/18 Sept 2018 funding - 10/15/18 Transfer from ADHE (final 2018 Adj) -10/10/18 Transfer to ADHE 10/10/18 Transfer excess net proceeds to Workforce Trust Fund 10/16/18	\$ \$ \$ \$ \$ \$ \$ \$ \$ \$ \$ \$ \$ \$ \$ \$ \$ \$ \$ \$	6,555,192.25 8,181,641.65 (30,000,000.00) 5,923,173.53 7,920,841.38 (15,000,000.00) 7,171,153.54 8,010,337.20 13,323,691.32 4,998,834.07 6,094,406.73 7,699,685.71 (146,112.01) (35,000,000.00) (8,344,929.36)	\$ \$ \$ \$ \$ \$ \$ \$ \$ \$ \$ \$ \$ \$ \$ \$ \$ \$ \$	49,219.69 24,473.97 24,728.64 21,843.56 27,287.60 40,921.32 67,794.66 81,591.67 83,765.11	\$ \$ \$ \$ \$ \$ \$ \$ \$ \$ \$ \$ \$ \$ \$ \$ \$ \$ \$	8,230,861.34 (30,000,000.00) 5,947,647.50 7,945,570.02 (15,000,000.00) 7,192,997.10 8,037,624.80 13,364,612.64 5,066,628.73 6,175,998.40 7,783,450.82 (146,112.01) (35,000,000.00) (8,344,929.36)
Transfer to ADHE 2/9/18 February 2018 funding - 3/15/18 March 2018 funding - 4/15/18 Transfer to ADHE 4/9/18 April 2018 funding - 5/15/18 May 2018 funding - 6/15/18 June 2018 funding - 6/15/18 July 2018 funding - 7/15/18 July 2018 funding - 8/15/18 Aug 2018 funding - 9/15/18 Sept 2018 funding - 10/15/18 Transfer from ADHE (final 2018 Adj) -10/10/18 Transfer excess net proceeds to Workforce Trust Fund 10/16/18 Oct 2018 funding - 11/15/18	99999999999999	6,555,192.25 8,181,641.65 (30,000,000.00) 5,923,173.53 7,920,841.38 (15,000,000.00) 7,171,153.54 8,010,337.20 13,323,691.32 4,998,834.07 6,094,406.73 7,699,685.71 (146,112.01) (35,000,000.00) (8,344,929.36) 11,195,441.29	\$ \$ \$ \$ \$ \$ \$ \$ \$ \$ \$ \$ \$ \$ \$ \$ \$ \$ \$	49,219.69 -24,473.97 24,728.64 -21,843.56 27,287.60 40,921.32 67,794.66 81,591.67 83,765.11	***	8,230,861.34 (30,000,000.00) 5,947,647.50 7,945,570.02 (15,000,000.00) 7,192,997.10 8,037,624.80 13,364,612.64 5,066,628.73 6,175,998.40 7,783,450.82 (146,112.01) (35,000,000.00) (8,344,929.36) 11,259,040.31
Transfer to ADHE 2/9/18 February 2018 funding - 3/15/18 March 2018 funding - 4/15/18 Transfer to ADHE 4/9/18 April 2018 funding - 5/15/18 May 2018 funding - 6/15/18 June 2018 funding - 7/15/18 July 2018 funding - 8/15/18 July 2018 funding - 8/15/18 Aug 2018 funding - 9/15/18 Sept 2018 funding - 10/15/18 Transfer from ADHE (final 2018 Adj) -10/10/18 Transfer to ADHE 10/10/18 Transfer excess net proceeds to Workforce Trust Fund 10/16/18	\$ \$ \$ \$ \$ \$ \$ \$ \$ \$ \$ \$ \$ \$ \$ \$ \$ \$ \$ \$	6,555,192.25 8,181,641.65 (30,000,000.00) 5,923,173.53 7,920,841.38 (15,000,000.00) 7,171,153.54 8,010,337.20 13,323,691.32 4,998,834.07 6,094,406.73 7,699,685.71 (146,112.01) (35,000,000.00) (8,344,929.36)	\$ \$ \$ \$ \$ \$ \$ \$ \$ \$ \$ \$ \$ \$ \$ \$ \$ \$ \$	49,219.69 24,473.97 24,728.64 21,843.56 27,287.60 40,921.32 67,794.66 81,591.67 83,765.11	\$ \$ \$ \$ \$ \$ \$ \$ \$ \$ \$ \$ \$ \$ \$ \$ \$ \$ \$	8,230,861.34 (30,000,000.00) 5,947,647.50 7,945,570.02 (15,000,000.00) 7,192,997.10 8,037,624.80 13,364,612.64 5,066,628.73 6,175,998.40 7,783,450.82 (146,112.01) (35,000,000.00) (8,344,929.36)
Transfer to ADHE 2/9/18 February 2018 funding - 3/15/18 March 2018 funding - 4/15/18 Transfer to ADHE 4/9/18 April 2018 funding - 5/15/18 May 2018 funding - 6/15/18 June 2018 funding - 6/15/18 July 2018 funding - 7/15/18 July 2018 funding - 8/15/18 Aug 2018 funding - 9/15/18 Sept 2018 funding - 10/15/18 Transfer from ADHE (final 2018 Adj) -10/10/18 Transfer excess net proceeds to Workforce Trust Fund 10/16/18 Oct 2018 funding - 11/15/18 Transfer to ADHE 11/30/18	999999999999999	6,555,192.25 8,181,641.65 (30,000,000.00) 5,923,173.53 7,920,841.38 (15,000,000.00) 7,171,153.54 8,010,337.20 13,323,691.32 4,998,834.07 6,094,406.73 7,699,685.71 (146,112.01) (35,000,000.00) (8,344,929.36) 11,195,441.29 (3,000,000.00)	\$ \$ \$ \$ \$ \$ \$ \$ \$ \$ \$ \$ \$ \$ \$ \$ \$ \$ \$	49,219.69 24,473.97 24,728.64 21,843.56 27,287.60 40,921.32 67,794.66 83,765.11	***	8,230,861.34 (30,000,000.00) 5,947,647.50 7,945,570.02 (15,000,000.00) 7,192,997.10 8,037,624.80 13,364,612.64 5,066,628.73 6,175,998.40 7,783,450.82 (146,112.01) (35,000,000.00) (8,344,929.36) 11,259,040.31 (3,000,000.00)
Transfer to ADHE 2/9/18 February 2018 funding - 3/15/18 March 2018 funding - 4/15/18 Transfer to ADHE 4/9/18 April 2018 funding - 5/15/18 May 2018 funding - 6/15/18 June 2018 funding - 6/15/18 July 2018 funding - 7/15/18 July 2018 funding - 8/15/18 Aug 2018 funding - 9/15/18 Sept 2018 funding - 10/15/18 Transfer from ADHE (final 2018 Adj) -10/10/18 Transfer excess net proceeds to Workforce Trust Fund 10/16/18 Oct 2018 funding - 11/15/18 Transfer to ADHE 11/30/18	999999999999999	6,555,192.25 8,181,641.65 (30,000,000.00) 5,923,173.53 7,920,841.38 (15,000,000.00) 7,171,153.54 8,010,337.20 13,323,691.32 4,998,834.07 6,094,406.73 7,699,685.71 (146,112.01) (35,000,000.00) (8,344,929.36) 11,195,441.29 (3,000,000.00) 6,774,214.21	\$ \$ \$ \$ \$ \$ \$ \$ \$ \$ \$ \$ \$ \$ \$ \$ \$ \$ \$	49,219.69 24,473.97 24,728.64 21,843.56 27,287.60 40,921.32 67,794.66 83,765.11	***	8,230,861.34 (30,000,000.00) 5,947,647.50 7,945,570.02 (15,000,000.00) 7,192,997.10 8,037,624.80 13,364,612.64 5,066,628.73 6,175,998.40 7,783,450.82 (146,112.01) (35,000,000.00) (8,344,929.36) 11,259,040.31 (3,000,000.00) 6,821,411.01
Transfer to ADHE 2/9/18 February 2018 funding - 3/15/18 March 2018 funding - 4/15/18 Transfer to ADHE 4/9/18 April 2018 funding - 5/15/18 May 2018 funding - 6/15/18 May 2018 funding - 6/15/18 June 2018 funding - 7/15/18 July 2018 funding - 8/15/18 Aug 2018 funding - 9/15/18 Sept 2018 funding - 9/15/18 Transfer from ADHE (final 2018 Adj) -10/10/18 Transfer to ADHE 10/10/18 Transfer excess net proceeds to Workforce Trust Fund 10/16/18 Oct 2018 funding - 11/15/18 Transfer to ADHE 11/30/18 Nov 2018 funding - 12/15/18	****	6,555,192.25 8,181,641.65 (30,000,000.00) 5,923,173.53 7,920,841.38 (15,000,000.00) 7,171,153.54 8,010,337.20 13,323,691.32 4,998,834.07 6,094,406.73 7,699,685.71 (146,112.01) (35,000,000.00) (8,344,929.36) 11,195,441.29 (3,000,000.00) 6,774,214.21 Transfer	\$ \$ \$ \$ \$ \$ \$ \$ \$ \$ \$ \$ \$ \$ \$ \$ \$ \$ \$	49,219.69 24,473.97 24,728.64 21,843.56 27,287.60 40,921.32 67,794.66 83,765.11	****	8,230,861.34 (30,000,000.00) 5,947,647.50 7,945,570.02 (15,000,000.00) 7,192,997.10 8,037,624.80 13,364,612.64 5,066,628.73 6,175,998.40 7,783,450.82 (146,112.01) (35,000,000.00) (8,344,929.36) 11,259,040.31 (3,000,000.00) 6,821,411.01
Transfer to ADHE 2/9/18 February 2018 funding - 3/15/18 March 2018 funding - 4/15/18 Transfer to ADHE 4/9/18 April 2018 funding - 5/15/18 May 2018 funding - 6/15/18 June 2018 funding - 7/15/18 July 2018 funding - 8/15/18 Aug 2018 funding - 9/15/18 Sept 2018 funding - 9/15/18 Sept 2018 funding - 10/15/18 Transfer from ADHE (final 2018 Adj) -10/10/18 Transfer to ADHE 10/10/18 Transfer excess net proceeds to Workforce Trust Fund 10/16/18 Oct 2018 funding - 11/15/18 Transfer to ADHE 11/30/18 Nov 2018 funding - 12/15/18 Workforce Challenge Scholarship Trust FY 2017 Excess Net Proceeds transferred from Edu Trust 12/1/17 ADHE Refund from FY 2017 - 11/30/17	######################################	6,555,192.25 8,181,641.65 (30,000,000.00) 5,923,173.53 7,920,841.38 (15,000,000.00) 7,171,153.54 8,010,337.20 13,323,691.32 4,998,834.07 6,094,406.73 7,699,685.71 (146,112.01) (35,000,000.00) (8,344,929.36) 11,195,441.29 (3,000,000.00) 6,774,214.21 Transfer 38,099,665.97 14,157,060.23 4,887,236.92	\$ \$ \$ \$ \$ \$ \$ \$ \$ \$ \$ \$ \$ \$ \$ \$ \$ \$ \$	49,219.69 24,473.97 24,728.64 21,843.56 27,287.60 40,921.32 67,794.66 83,765.11	***************	8,230,861.34 (30,000,000.00) 5,947,647.50 7,945,570.02 (15,000,000.00) 7,192,997.10 8,037,624.80 13,364,612.64 5,066,628.73 6,175,998.40 7,783,450.82 (146,112.01) (35,000,000.00) (8,344,929.36) 11,259,040.31 (3,000,000.00) 6,821,411.01 Total 38,099,665.97 14,157,060.23 4,887,236.92
Transfer to ADHE 2/9/18 February 2018 funding - 3/15/18 March 2018 funding - 4/15/18 Transfer to ADHE 4/9/18 April 2018 funding - 5/15/18 May 2018 funding - 6/15/18 June 2018 funding - 6/15/18 July 2018 funding - 7/15/18 July 2018 funding - 8/15/18 Aug 2018 funding - 9/15/18 Sept 2018 funding - 10/15/18 Transfer from ADHE (final 2018 Adj) -10/10/18 Transfer to ADHE 10/10/18 Transfer excess net proceeds to Workforce Trust Fund 10/16/18 Oct 2018 funding - 11/15/18 Transfer to ADHE 11/30/18 Nov 2018 funding - 12/15/18 Workforce Challenge Scholarship Trust FY 2017 Excess Net Proceeds transferred from Edu Trust 12/1/17 ADHE Refund from FY 2017 - 11/30/17 ADHE Refund from FY 2018 - 9/6/18	######################################	6,555,192.25 8,181,641.65 (30,000,000.00) 5,923,173.53 7,920,841.38 (15,000,000.00) 7,171,153.54 8,010,337.20 13,323,691.32 4,998,834.07 6,094,406.73 7,699,685.71 (146,112.01) (35,000,000.00) (8,344,929.36) 11,195,441.29 (3,000,000.00) 6,774,214.21 Transfer 38,099,665.97 14,157,060.23 4,887,236.92 11,710,439.46	\$ \$ \$ \$ \$ \$ \$ \$ \$ \$ \$ \$ \$ \$ \$ \$ \$ \$ \$	49,219.69 24,473.97 24,728.64 21,843.56 27,287.60 40,921.32 67,794.66 83,765.11	****************	8,230,861.34 (30,000,000.00) 5,947,647.50 7,945,570.02 (15,000,000.00) 7,192,997.10 8,037,624.80 13,364,612.64 5,066,628.73 6,175,998.40 7,783,450.82 (146,112.01) (35,000,000.00) (8,344,929.36) 11,259,040.31 (3,000,000.00) 6,821,411.01 Total 38,099,665.97 14,157,060.23 4,887,236.92 11,710,439.46
Transfer to ADHE 2/9/18 February 2018 funding - 3/15/18 March 2018 funding - 4/15/18 Transfer to ADHE 4/9/18 April 2018 funding - 5/15/18 May 2018 funding - 6/15/18 June 2018 funding - 7/15/18 July 2018 funding - 8/15/18 Aug 2018 funding - 9/15/18 Sept 2018 funding - 9/15/18 Sept 2018 funding - 10/15/18 Transfer from ADHE (final 2018 Adj) -10/10/18 Transfer to ADHE 10/10/18 Transfer excess net proceeds to Workforce Trust Fund 10/16/18 Oct 2018 funding - 11/15/18 Transfer to ADHE 11/30/18 Nov 2018 funding - 12/15/18 Workforce Challenge Scholarship Trust FY 2017 Excess Net Proceeds transferred from Edu Trust 12/1/17 ADHE Refund from FY 2017 - 11/30/17	######################################	6,555,192.25 8,181,641.65 (30,000,000.00) 5,923,173.53 7,920,841.38 (15,000,000.00) 7,171,153.54 8,010,337.20 13,323,691.32 4,998,834.07 6,094,406.73 7,699,685.71 (146,112.01) (35,000,000.00) (8,344,929.36) 11,195,441.29 (3,000,000.00) 6,774,214.21 Transfer 38,099,665.97 14,157,060.23 4,887,236.92	\$ \$ \$ \$ \$ \$ \$ \$ \$ \$ \$ \$ \$ \$ \$ \$ \$ \$ \$	49,219.69 24,473.97 24,728.64 21,843.56 27,287.60 40,921.32 67,794.66 83,765.11	***************	8,230,861.34 (30,000,000.00) 5,947,647.50 7,945,570.02 (15,000,000.00) 7,192,997.10 8,037,624.80 13,364,612.64 5,066,628.73 6,175,998.40 7,783,450.82 (146,112.01) (35,000,000.00) (8,344,929.36) 11,259,040.31 (3,000,000.00) 6,821,411.01 Total 38,099,665.97 14,157,060.23 4,887,236.92

Arkansas Department of Finance and Administration Office of the Arkansas Lottery Unclaimed Prizes November 30, 2018

	Monthly	Year to Date
Reserve Balance July 1, 2018		\$1,000,000.00
1. Unclaimed lottery prize money:	\$ 953,040.51	3,460,456.56
2. Expenditures from unclaimed lottery prize money:		
3. Reserved for future prizes, promotions or reserves:	953,040.51	3,460,456.56
4. Less Deposits to net lottery proceeds from unclaime	d	
Lottery prize money:		
Reserve Balance November 30, 2018		\$4,460,456.56

ARKANSAS DEPARTMENT OF FINANCE AND ADMINISTRATION OFFICE OF THE ARKANSAS LOTTERY

OFFICE OF THE ARKANSAS LOTTERY MINORITY AND FEMALE OWNED DIVERSITY COMPLIANCE REPORT November 1 through November 30, 2018

Vendors	Goods or Services	Diversity Classification	November 2018	FY 2019 Total
Allegra Print & Imaging	Advertising/Public Relations	FOB		\$5,074.77
Goddess Products	Office Furniture/Supplies	СМВЕ	\$176.20	\$1,026.00
Government Supply Services	Office Furniture/Supplies	MBE	\$335.98	\$4,917.31
Party Prints	Advertising/Public Relations	СМВЕ		\$1,798.50
Trivia Marketing	Advertising/Public Relations	WBE		\$11,990.00
		Totals	\$512.18	\$24,806.58

INTRALOT MINORITY AND FEMALE-OWNED DIVERSITY COMPLIANCE REPORT

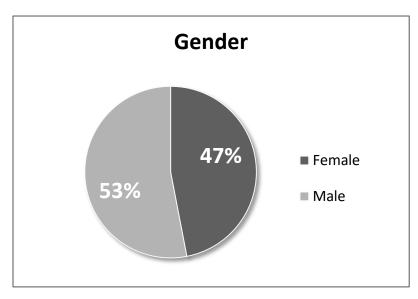
November 1 through November 30, 2018

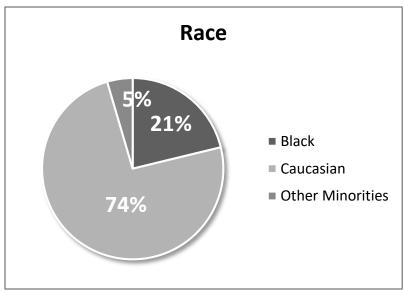
Vendors	Goods or Services	Diversity Classification	November 2018	FY 2019 Total
J Kelly Referrals and Information Services	Call Center/Information Services	CMBE	\$8,462.00	\$38,079.00
		Totals	\$8,462.00	\$46.541.00

SCIENTIFIC GAMES MINORITY AND FEMALE-OWNED DIVERSITY COMPLIANCE REPORT November 1 through November 30, 2018

Vendors	Goods or Services	Diversity Classification	November 2018	FY 2019 Total
Expedited Transportation Services	Transportation Services	DBE	\$2,740.76	\$15,528.80
Ingage, LLC	Fulfillment Services and Prizes	WBE	\$53,965.26	\$329,716.88
Premier Staffing	Employment Agency	MBE		\$6,198.69
Pure Cleaning Services	Janitorial Services	MBE		\$2,616.00
		Totals	\$56,706.02	\$354,060.37

Arkansas Department of Finance and Administration Office of the Arkansas Lottery Demographics – November 2018





Total Number of Employees as of November 2018: 66

Gender:

Females – 31 Males – 35

Race:

 Black- 14
 Female -- 8
 Male - 6

 Caucasian - 49
 Female -- 23
 Male -- 26

 Other - 3
 Female -- 0
 Male -- 3

Department of Finance and Administration Office of the Arkansas Lottery – Internal Audit Arkansas Legislative Council – Lottery Oversight Subcommittee Monthly Report

No issues or problems resulting from internal audits have been reported for the reporting period.

DFA/Office of the Arkansas Lottery Instant & Fast Play Games November 2018

Sales for the following instant games began November 6, 2018. No ending dates have been determined for these games.

- \$1 **BETTY BOOP™**¹
- \$2 Payday Multiplier
- \$3 Word Games
- \$5 **\$100,000** Triple Win
- \$10 **\$200,000** Cash Vault HD

¹BETTY BOOP™ is a licensed property game. There are no additional costs for this game.

Sales for the following Fast Play games began November 5, 2018. No ending dates have been determined for these games.

- \$1 Holiday Cash
- \$1 Candy Cane Cash